RHB•

Thailand Results Review

25 October 2021

Kasikornbank (KBANK TB)

Clear Blue Skies On The Horizon; Still BUY

- Stay BUY, new THB165.00 TP from THB150.00, 16% upside with c.3% yield. 3Q21 earnings beat our estimates on lower-than-expected opex. We believe Kasikornbank is ready for the new digital era, as it has business units that are fully equipped with new tech. We think this will be hidden value waiting to be unlocked in future. Historical price trends suggest KBANK's share price should outperform peers when the economy is on a recovery path. As it offers compelling valuations, it is our preferred bank stock.
- **3Q21 net profit of THB8.63bn** (-3% QoQ, +29% YoY) was above our and Street's forecasts on lower-than-expected opex and provisions. 9M21 earnings of THB28bn (+73% YoY) was 80% of our FY21 estimate. Reported 9M21 ROE was 8.4% (9M20: 5.3%) while CET-1 edged up to 15%.
- **3Q21 PPOP weaker.** Operating income contracted 2% QoQ on lower non-II. While net fee income was stagnant QoQ, a plunge in marked-to-market (MTM) gains from financial instruments and fall in net premiums earned led to a sharp 17% QoQ drop in non-II. NII was up 3% QoQ on a 3% QoQ growth in loans from commercial and mortgage loans and stable NIM of 3.23%. Muted opex led to negative jaws with a higher CIR of 42.5% from 2Q21's 41.8%. Expected credit cost (ECL) increased 5% QoQ, led pre-tax profit dropping 10% QoQ. Credit cost inched up to 187bps from 185bps.
- Improved asset quality. Gross NPLs dipped 1% QoQ, with the NPL ratio improving to 3.85% (2Q21: 3.95%) on further loan growth. Loans under relief programmes rose 6% QoQ to THB359bn or 15% of total loans in 3Q21 (2Q21: THB338bn; +14% QoQ). The rise was mainly from the retail segment following Bank of Thailand's 2-month debt holiday and effects of partial lockdowns. Around 97% of clients in the relief programmes were able to service their debts. There were some concerns over credit costs exceeding management's guidance of up to 160bps (3Q21: 187bps), but KBANK is confident that credit cost will stay manageable given the improving economic activities.
- Expects softer 4Q21 loan growth. Loan growth, which exceeded above the industry's expansion of 9% YTD and 13% YoY, is expected to decelerate in 4Q21 on corporate loan repayments. That said, KBANK expects loan growth to reach the upper end of its 4-6% target. We expect its loan growth to surpass the FY21 target, underpinned by additional relief measures, and higher small & medium enterprise or SME and retail lending. We expect 4Q21 earnings to rise QoQ, mainly on a rebound in non-II and lower ECL, despite seasonally higher opex.
- Earnings and TP. We raise FY21F-23F earnings by 6-8.5% (Figure 4) to factor in lower opex and non-II, and the extension of the lower Financial Institutions Development Fund rate for FY22. We also roll over TP to FY22F and incorporate a 2% premium ESG overlay based on our proprietary inhouse ESG methodology. As such, our GGM-derived TP is now THB165.00, which is below -1SD from its historical mean.

Forecasts and Valuation	Dec-19	Dec-20	Dec-21F	Dec-22F	Dec-23F
Reported net profit (THBm)	38,727	29,488	37,278	46,867	46,677
Net profit growth (%)	0.7	(23.9)	26.4	25.7	(0.4)
Recurring net profit (THBm)	38,727	29,488	37,278	46,867	46,677
Recurring EPS (THB)	16.18	12.32	15.58	19.58	19.50
BVPS (THB)	169.79	185.57	199.68	216.07	231.81
DPS (THB)	5.00	2.53	3.28	4.04	4.55
Recurring P/E (x)	8.74	11.48	9.08	7.23	7.26
P/B (x)	0.83	0.76	0.71	0.65	0.61
Dividend Yield (%)	3.5	1.8	2.3	2.9	3.2
Return on average equity (%)	9.9	7.0	8.2	9.5	8.8

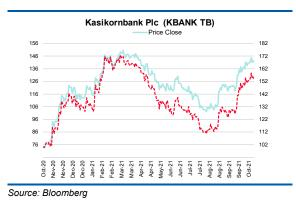
Source: Company data, RHB

Buy (Maintained)

Financial Services | Banks

74 3 - 151

			unica)
Target Price (Return): Price (Market Cap):		THB165.00 2.00 (USD10	
ESG score:		`	out of 4)
-		,	n/110m
Avg Daily Turnover (T	нв/05D)	3,000	1/110111
Analysts			A
Wetid Tangjindakun +66 2088 9745 wetid.ta@rhbgroup.com			
Fiona Leong +603 9280 8886 fiona.leong@rhbgroup.c	com		Contra to
Share Performance (%)		
YTE) 1m	3m 6m	12m
Absolute 25.2	2 16.9 3	4.8 1.1	86.8
Relative 11.8	3 15.1 2	8.1 (2.9)	51.7



Overall ESG Score: 3.30 (out of 4)

52-wk Price low/high (THB)

E: GOOD

KBANK's business strategies are consistent with the United Nations Sustainable Development Goals. The bank is a component member of the Dow Jones Sustainability Index and FTSE4Good Emerging Index. KBANK provides financial support to environmentally friendly businesses, eg issuing sustainability bonds and investing in green bonds. The bank is targeting to reduce greenhouse gas emissions by 6.1% by 2023.

S: EXCELLENT

Being one of the largest banks by asset size, KBANK is committed to improving financial literacy and access for all customers. It treats employees equitably and also develops their skills and capabilities in alignment with its K-Strategy. The bank has supported various projects since 2015 by applying its social activity framework based on the London Benchmarking Group.

G: EXCELLENT

KBANK has implemented a strategic plan for corporate governance (CG) activities to enhance compliance by directors, executives, and all staff with CG principles, codes of conduct, and anti-corruption policies. The bank has a corporate governance score of 5 out of 5 from the Thai Institute of Directors.



Financial Exhibits

Financial Services | Banks

Asia Thailand

Asia	Financial summary (THB)	Dec-19	
Thailand	EPS	16.18	
Financial Services	Recurring EPS	16.18	
Kasikornbank	DPS	5.00	
KBANK TB	BVPS	169.79	
Buy			
	Valuation metrics	Dec-19	
Valuation basis	Recurring P/E (x)	8.74	
Our GGM assumptions include:	P/B (x)	0.8	
i. COE of 9.8%	Dividend Yield (%)	3.5	
ii. ROE of 7.9%;			
iii. 2.0% long-term growth.	Income statement (THBm)	Dec-19	
Key drivers	Interest income	130,178	
Our FY21 forecast is most sensitive to changes in:	Interest expense	(27,490)	
i. Credit cost given the still uncertain	Net interest income	102,688	
macroeconomic conditions;	Non interest income	57,803	
ii. Operating income from changes in NIM and fee	Total operating income	160,491	
income.	Overheads	(72,729)	
<i>w</i>	Pre-provision operating profit	87,762	
Key risks	Loan impairment allowances	(34,012)	
Downside risks to our investment thesis include:	Pre-tax profit	53,750	
 Sharper-than-expected rise in credit cost; Sharper-than-expected NIM compression; 	Taxation	(10,309)	
iii. Slower-than-expected economic recovery.	Minority interests	(4,714)	
	Reported net profit	38,727	
Company Profile	Recurring net profit	38,727	
KBANK is Thailand's fourth-largest commercial bank by			
asset size. It has a balanced loan mix from the	Profitability ratios	Dec-19	
corporate (34%), small & medium enterprise or SME	Return on average assets (%)	1.2	
(34%), and retail (28%) segments. The bank's strength	Return on average equity (%)	9.9	
in the SME segment has enabled it to build a strong CASA franchise (CASA ratio: 78%).	Return on IEAs (%)	4.2	
	Cost of funds (%)	1.2	
	Net interest spread (%)	3.0	
	Net interest margin (%)	3.3	
	Non-interest income / total income (%)	36.0	
	Cost to income ratio (%)	45.3	
	Credit cost (bps)	174	
	Balance sheet (THBm)	Dec-19	
	Total gross loans	2,001,956	2
	Other interest earning assets	1,160,580	1
	Total gross IEAs	3,162,536	3
	Total provisions	(124,879)	
	Net loans to customers	1,877,077	2

Source: Company data, RHB

Financial summary (THB)	Dec-19	Dec-20	Dec-21F	Dec-22F	Dec-23F
EPS	16.18	12.32	15.58	19.58	19.50
Recurring EPS	16.18	12.32	15.58	19.58	19.50
DPS	5.00	2.53	3.28	4.04	4.55
BVPS	169.79	185.57	199.68	216.07	231.81
Valuation metrics	Dec-19	Dec-20	Dec-21F	Dec-22F	Dec-23F
Recurring P/E (x)	8.74	11.48	9.08	7.23	7.26
P/B (x)	0.8	0.8	0.7	0.7	0.6
Dividend Yield (%)	3.5	1.8	2.3	2.9	3.2
Income statement (THBm)	Dec-19	Dec-20	Dec-21F	Dec-22F	Dec-23F
Interest income	130,178	127,592	135,100	156,024	165,930
Interest expense	(27,490)	(18,570)	(15,669)	(24,473)	(33,589)
Net interest income	102,688	109,022	119,431	131,551	132,341
Non interest income	57,803	45,870	42,829	46,292	48,637
Total operating income	160,491	154,892	162,260	177,843	180,978
Overheads	(72,729)	(69,997)	(69,495)	(73,093)	(76,281
Pre-provision operating profit	87,762	84,895	92,765	104,751	104,697
Loan impairment allowances	(34,012)	(43,548)	(41,713)	(41,747)	(41,553
Pre-tax profit	53,750	41,347	51,052	63,003	63,143
Taxation	(10,309)	(7,656)	(9,445)	(11,656)	(11,839
Minority interests	(4,714)	(4,203)	(4,329)	(4,481)	(4,627
Reported net profit	38,727	29,488	37,278	46,867	46,677
Recurring net profit	38,727	29,488	37,278	46,867	46,677
Profitability ratios	Dec-19	Dec-20	Dec-21F	Dec-22F	Dec-23F
Return on average assets (%)	1.2	0.8	1.0	1.2	1.1
Return on average equity (%)	9.9	7.0	8.2	9.5	8.8
Return on IEAs (%)	4.2	3.8	3.7	4.0	4.1
Cost of funds (%)	1.2	0.8	0.6	0.9	1.2
Net interest spread (%)	3.0	3.1	3.1	3.2	2.9
Net interest margin (%)	3.3	3.3	3.3	3.4	3.2
Non-interest income / total income (%)	36.0	29.6	26.4	26.0	26.9
Cost to income ratio (%)	45.3	45.2	42.8	41.1	42.1
Credit cost (bps)	174	205	180	170	160
Balance sheet (THBm)	Dec-19	Dec-20	Dec-21F	Dec-22F	Dec-23F
Total gross loans	2,001,956	2,244,821	2,390,000	2,521,450	2,672,737
Other interest earning assets	1,160,580	1,239,825	1,373,800	1,447,319	1,522,638
Total gross IEAs	3,162,536	3,484,646	3,763,800	3,968,769	4,195,375
Total provisions	(124,879)	(134,393)	(174,090)	(178,126)	(179,799
Net loans to customers	1,877,077	2,110,428	2,215,910	2,343,324	2,492,938
Total net IEAs	3,037,657	3,350,253	3,589,710	3,790,643	4,015,575
Total non-IEAs	256,232	308,545	310,681	320,073	309,755
Total assets	3,293,889	3,658,798	3,900,391	4,110,716	4,325,330
Customer deposits	2,072,049	2,344,998	2,490,000	2,626,950	2,771,432
Other interest-bearing liabilities	185,132	183,631	212,500	216,678	220,318
Total IBLs	2,257,181	2,528,629	2,702,500	2,843,628	2,991,750
Total non-IBLs	582,994	638,883	668,000	694,395	719,938
Total liabilities	2,840,174	3,167,512	3,370,500	3,538,023	3,711,688
Share capital	23,933	23,693	23,693	23,693	23,693
Shareholders' equity	406,358	439,670	473,113	511,941	549,244
Minority interests	47,357	51,616	56,778	60,752	64,398
Asset quality and capital	Dec-19	Dec-20	Dec-21F	Dec-22F	Dec-23F
Reported NPLs / gross cust loans (%)	4.2	4.5	4.9	4.8	4.6
,					147.4
Total provisions / reported NPLs (%)	148.6	133.1			
Total provisions / reported NPLs (%) CET-1 ratio (%)	148.6 14.9	133.1 14.3	150.0 15.0	147.9 15.5	
Total provisions / reported NPLs (%) CET-1 ratio (%) Tier-1 ratio (%)	148.6 14.9 14.9	133.1 14.3 14.3	15.0 15.0	147.9 15.5 15.5	147.4 16.1 16.1

Results At a Glance

Figure 1: KBANK's 3Q21 and 9M21 results summary

FYE Dec (THBm)	3Q20	2Q21	3Q21	QoQ (%)	YoY (%)	9M20	9M21	YoY (%)	Comments 9M21 vs 9M20
NII	27,255	29,717	30,741	3	13	82,419	88,591	7	Up YoY on strong loan growth that is offset the NIM compression.
NIM (%) - reported	3.17%	3.22%	3.23%			3.34%	3.21%		Down, mainly due to lower yield on loans following interest rate cuts, deterioration in asset quality, and loans under relief programmes. These offset the decline in cost of funds.
Non-II	9,498	11,138	9,202	-17	-3	33,561	32,234	-4	The YoY decline was mainly due to mark-to-market losses from financial assets and lower net premium earned. Net fee income rose 7.5% YoY from asset management and brokerage units.
Non-II/total income (%)	25.8%	27.3%	23.0%			28.9%	26.7%		
Operating income	36,753	40,855	39,943	-2	9	115,980	120,825	4	
Overhead expenses	(16,447)	(17,069)	(16,965)	-1	3	(49,724)	(50,565)	2	Opex growth was well controlled, as management was disciplined on spending.
CIR (%)	44.7%	41.8%	42.5%			42.9%	41.8%		
PIOP	20,306	23,786	22,978	-3	13	66,256	70,260	6	
Expected credit loss	(10,815)	(10,807)	(11,296)	5	4	(42,879)	(30,753)	-28	Declined YoY, as the bank had raised provision buffers substantially in the first three quarters of FY20.
Annualised credit cost (bps)	202	185	187			275	175		
Pre-tax profit	9,491	12,979	11,682	-10	23	23,377	39,507	69	
Тах	(2,048)	(2,548)	(2,026)			(4,298)	(7,609)		
Effective tax rate (%)	21.6%	19.6%	17.3%			18.4%	19.3%		
Minority interest	(765)	(1,537)	(1,025)			(2,850)	(3,747)		
Net profit	6,678	8,894	8,631	-3	29	16,229	28,151	73	
Other key data and ratios	_								
Gross loans (THBbn)	2,157	2,383	2,444	3	13				Up 9% YTD or an annualised 12%, led by commercial loans and housing loans, and working capital lending.
Customer deposits (THBbn)	2,274	2,481	2,531	2	11				Up 8% YTD or an annualised 10.6% on growth in saving deposits.
Non-performing loans (THBbn)	97	107	106	-1	9				Up 4.8% YTD, reflecting the increase in gross loans.
Total assets (THBbn)	3,546	3,887	4,030	4	14				
Shareholders' funds (THBbn)	4,087	4,568	4,644	2	14				
ROAA (%)	0.75	0.93	0.87			0.63	0.98		
ROAE (%)	5.9	7.0	6.7			8.0	8.3		
LDR (%)	94.8	96.1	96.6						
NPL ratio (%)	3.95	3.95	3.85						
Loan loss reserves (%)	161.1	154.1	157.0						
Tier-1 capital ratio (%)	15.7	14.7	15.4						
Total capital ratio	17.3	17.1	17.8						

Source: Company data, RHB



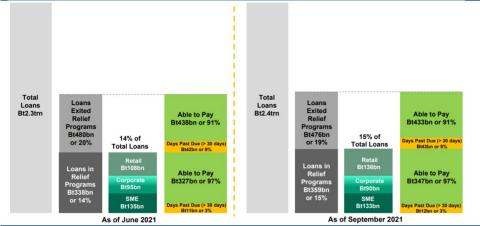
Management guidance

Figure 2: Management's guidance and financial targets

	2020 achieved	2021 targets	9M21 actual
Loan growth (YoY)	+12.1%	4-6%	+8.9% YTD
NIM	3.27%	3.1-3.3%	3.21%
Net fee income growth (YoY)	-10.2%	Low single digit	+7.6%
CIR	45.2%	Mid-40%	41.9%
Credit cost (bps)	205	Up to 160	175
Gross NPL ratio	3.93%	4.0-4.5%	3.85%

Source: Company data, RHB

Figure 3: KBANK's loans under relief measures



Source: Company data, RHB

Earnings revisions

We upgrade FY21F-23F earnings by 6%, 8%, and 8.4% as we fine-tune:

- Lower opex following a better-than-expected cost discipline strategy and i. digitalisation initiatives bearing fruit;
- ii. Lowered non-II following lower-than-expected gains and MTM from investments;
- iii. The extension of the Financial Institutions Development Fund's rate of 0.23% for FY22.

Figure 4: KBANK – revisions to forecasts

	Net	profit (THBm)			EPS (THB)			DPS (THB)	
FYE Dec	Previous	Revised	% Chg	Previous	Revised	% Chg	Previous	Revised	% Chg
2021F	35,190	37,278	5.9	14.70	15.58	5.9	2.75	3.25	18.2
2022F	43,395	46,867	8.0	18.13	19.58	8.0	3.50	4.00	14.3
2023F	43,051	46,677	8.4	18	19.50	8.4	4.50	4.50	0.0

Source: RHB



Financial Services | Banks

Valuation and TP with ESG overlay

Our GGM-derived intrinsic value is raised to THB161.80 from THB150.26 on the following revisions in assumptions:

- i. Cost of equity is 9.81%;
- ii. BVPS is raised to THB213.0 from THB206.00;

The GGM-derived P/BV of 0.76x is below -1SD from its historical mean.

We have also incorporated a 2% premium for ESG based on RHB's proprietary methodology. As a result, our TP is raised to THB165.00.

Figure 5: GGM valuation with ESG overlay

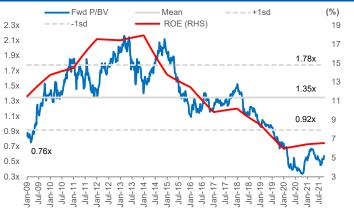
Cost of equity (COE) computation	n:	Sustainable ROE (%)	7.94
Risk free rate (%)	1.30	COE (%)	9.81
Equity premium (%)	7.40	Long-term growth (g)	2.00
Beta (x)	1.15	Implied P/BV (x)	0.76
Cost of equity - CAPM (%)	9.81	BVPS – FY22F	THB212.80
		Intrinsic value	THB161.76
ESG premium/(discount) (%)	2.0	ESG premium/(discount)	THB3.24
		TP (rounded)	THB165.00

Source: Company data, RHB

Figure 5: KBANK's 12-month forward P/E



Figure 6: KBANK's 12-month forward P/BV



Source: Bloomberg, RHB

Source: Bloomberg, RHB



Thailand Results Review

Financial Services | Banks

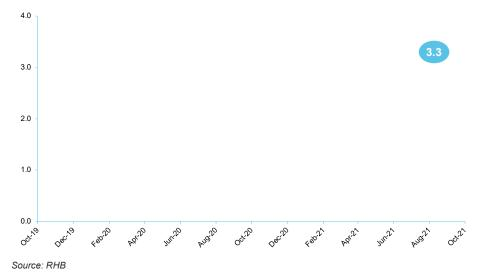
Recommendation Chart



2021-07-22 Buy 150 107 2021-02-01 Buy 160 132 2020-12-17 Buy 141 122 2020-10-25 Neutral 82 75 2020-07-21 Neutral 91 88 2020-07-21 Buy 124 97 2019-10-25 Buy 173 137 2019-10-22 Buy 191 149 2019-01-21 Buy 222 188 2018-10-30 Buy 242 197	Date	Recommendation	Target Price	Price
Buy 141 122 2020-12-17 Buy 141 122 2020-10-25 Neutral 82 75 2020-07-21 Neutral 91 88 2020-04-21 Buy 124 97 2019-10-25 Buy 173 137 2019-10-22 Buy 191 149 2019-01-21 Buy 222 188	2021-07-22	Buy	150	107
Built Built Built Built 2020-10-25 Neutral 82 75 2020-07-21 Neutral 91 88 2020-04-21 Buy 124 97 2019-10-25 Buy 173 137 2019-10-22 Buy 191 149 2019-01-21 Buy 222 188	2021-02-01	Buy	160	132
2020-07-21 Neutral 91 88 2020-04-21 Buy 124 97 2019-10-25 Buy 173 137 2019-10-22 Buy 191 149 2019-01-21 Buy 222 188	2020-12-17	Buy	141	122
Buy 124 97 2019-10-25 Buy 173 137 2019-10-22 Buy 191 149 2019-01-21 Buy 222 188	2020-10-25	Neutral	82	75
2019-10-25 Buy 173 137 2019-10-22 Buy 191 149 2019-01-21 Buy 222 188	2020-07-21	Neutral	91	88
2019-10-22 Buy 191 149 2019-01-21 Buy 222 188	2020-04-21	Buy	124	97
2019-01-21 Buy 222 188	2019-10-25	Buy	173	137
	2019-10-22	Buy	191	149
2018-10-30 Buy 242 197	2019-01-21	Buy	222	188
	2018-10-30	Buy	242	197

Source: RHB, Bloomberg

ESG Rating History





RHB Guide to Investment Ratings

Buy:	Share price may exceed 10% over the next 12 months
Trading Buy:	
	term outlook remains uncertain
Neutral:	Share price may fall within the range of +/- 10% over the next
	12 months
Take Profit:	Target price has been attained. Look to accumulate at lower levels
Sell:	Share price may fall by more than 10% over the next 12 months
Not Rated:	Stock is not within regular research coverage

Investment Research Disclaimers

RHB has issued this report for information purposes only. This report is intended for circulation amongst RHB and its affiliates' clients generally or such persons as may be deemed eligible by RHB to receive this report and does not have regard to the specific investment objectives, financial situation and the particular needs of any specific person who may receive this report. This report is not intended, and should not under any circumstances be construed as, an offer or a solicitation of an offer to buy or sell the securities referred to herein or any related financial instruments.

This report may further consist of, whether in whole or in part, summaries, research, compilations, extracts or analysis that has been prepared by RHB's strategic, joint venture and/or business partners. No representation or warranty (express or implied) is given as to the accuracy or completeness of such information and accordingly investors should make their own informed decisions before relying on the same.

This report is not directed to, or intended for distribution to or use by, any person or entity who is a citizen or resident of or located in any locality, state, country or other jurisdiction where such distribution, publication, availability or use would be contrary to the applicable laws or regulations. By accepting this report, the recipient hereof (i) represents and warrants that it is lawfully able to receive this document under the laws and regulations of the jurisdiction in which it is located or other applicable laws and (ii) acknowledges and agrees to be bound by the limitations contained herein. Any failure to comply with these limitations may constitute a violation of applicable laws.

All the information contained herein is based upon publicly available information and has been obtained from sources that RHB believes to be reliable and correct at the time of issue of this report. However, such sources have not been independently verified by RHB and/or its affiliates and this report does not purport to contain all information that a prospective investor may require. The opinions expressed herein are RHB's present opinions only and are subject to change without prior notice. RHB is not under any obligation to update or keep current the information and opinions expressed herein or to provide the recipient with access to any additional information. Consequently, RHB does not guarantee, represent or warrant, expressly or impliedly, as to the adequacy, accuracy, reliability, fairness or completeness of the information and opinion contained in this report. Neither RHB (including its officers, directors, associates, connected parties, and/or employees) nor does any of its agents accept any liability for any direct, indirect or consequential losses, loss of profits and/or damages that may arise from the use or reliance of this research report and/or further communications given in relation to this report. Any such responsibility or liability is hereby expressly disclaimed.

Whilst every effort is made to ensure that statement of facts made in this report are accurate, all estimates, projections, forecasts, expressions of opinion and other subjective judgments contained in this report are based on assumptions considered to be reasonable and must not be construed as a representation that the matters referred to therein will occur. Different assumptions by RHB or any other source may yield substantially different results and recommendations contained on one type of research product may differ from recommendations contained in other types of research. The performance of currencies may affect the value of, or income from, the securities or any other financial instruments referenced in this report. Holders of depositary receipts backed by the securities discussed in this report assume currency risk. Past performance is not a guide to future performance. Income from investments may fluctuate. The price or value of the investments to which this report relates, either directly or indirectly, may fall or rise against the interest of investors.

This report may contain comments, estimates, projections, forecasts and expressions of opinion relating to macroeconomic research published by RHB economists of which should not be considered as investment ratings/advice and/or a recommendation by such economists on any securities discussed in this report.

This report does not purport to be comprehensive or to contain all the information that a prospective investor may need in order to make an investment decision. The recipient of this report is making its own independent assessment and decisions regarding any securities or financial instruments referenced herein. Any investment discussed or recommended in this report may be unsuitable for an investor depending on the investor's specific investment objectives and financial position. The material in this report is general information intended for recipients who understand the risks of investing in financial instruments. This report does not take into account whether an investment or course of action and any associated risks are suitable for the recipient. Any recommendations contained in this report must therefore not be relied upon as investment advice based on the recipient's personal circumstances. Investors should make their own independent evaluation of the information contained herein, consider their own investment objective, financial situation and particular needs and seek their own financial, business, legal, tax and other advice regarding the appropriateness of investing in any securities or the investment strategies discussed or recommended in this report.

This report may contain forward-looking statements which are often but not always identified by the use of words such as "believe", "estimate", "intend" and "expect" and statements that an event or result "may", "will" or "might" occur or be achieved and other similar expressions. Such forward-looking statements are based on assumptions made and information currently available to RHB and are subject to known and unknown risks, uncertainties and other factors which may cause the actual results, performance or achievement to be materially different from any future results, performance or achievement, expressed or implied by such forward-looking statements. Caution should be taken with respect to such statements and recipients of this report should not place undue reliance on any such forward-looking statements, whether as a result of new information, future events or circumstances after the date of this publication or to reflect the occurrence of unanticipated events.

The use of any website to access this report electronically is done at the recipient's own risk, and it is the recipient's sole responsibility to take precautions to ensure that it is free from viruses or other items of a destructive nature. This report may also provide the addresses of, or contain hyperlinks to, websites. RHB takes no responsibility for the content contained therein. Such addresses or hyperlinks (including addresses or hyperlinks to RHB own website material) are provided solely for the recipient's convenience. The information and the content of the linked site do not in any way form part of this report. Accessing such website or following such link through the report or RHB methods.

This report may contain information obtained from third parties. Third party content providers do not guarantee the accuracy, completeness, timeliness or availability of any information and are not responsible for any errors or omissions (negligent or otherwise), regardless of the cause, or for the results obtained from the use of such content. Third party content providers give no express or implied warranties, including, but not limited to, any warranties of merchantability or fitness for a particular purpose or use. Third party content providers shall not be liable for any direct, indirect, incidental, exemplary, compensatory, punitive, special or consequential damages, costs, expenses, legal fees, or losses (including lost income or profits and opportunity costs) in connection with any use of their content.

The research analysts responsible for the production of this report hereby certifies that the views expressed herein accurately and exclusively reflect his or her personal views and opinions about any and all of the issuers or securities analysed in this report and were prepared independently and autonomously. The research analysts that authored this report are precluded by RHB in all circumstances from trading in the securities or other financial instruments referenced in the report, or from having an interest in the company(ies) that they cover.

The contents of this report is strictly confidential and may not be copied, reproduced, published, distributed, transmitted or passed, in whole or in part, to any other person without the prior express written consent of RHB and/or its affiliates. This report has been delivered to RHB and its affiliates' clients for information purposes only and upon the express understanding that such parties will use it only for the purposes set forth above. By electing to view or accepting a copy of this report, the recipients have agreed that they will not print, copy, videotape, record, hyperlink, download, or otherwise attempt to reproduce or re-transmit (in any form including hard copy or electronic distribution format) the contents of this report. RHB and/or its affiliates accepts no liability whatsoever for the actions of third parties in this respect.

The contents of this report are subject to copyright. Please refer to Restrictions on Distribution below for information regarding the distributors of this report. Recipients must not reproduce or disseminate any content or findings of this report without the express permission of RHB and the distributors.

The securities mentioned in this publication may not be eligible for sale in some states or countries or certain categories of investors. The recipient of this report should have regard to the laws of the recipient's place of domicile when contemplating transactions in the securities or other financial instruments referred to herein. The securities discussed in this report may not have been registered in such jurisdiction. Without prejudice to the foregoing, the recipient is to note that additional disclaimers, warnings or qualifications may apply based on geographical location of the person or entity receiving this report.

The term "RHB" shall denote, where appropriate, the relevant entity distributing or disseminating the report in the particular jurisdiction referenced below, or, in every other case, RHB Investment Bank Berhad and its affiliates, subsidiaries and related companies.

RESTRICTIONS ON DISTRIBUTION

Malaysia

This report is issued and distributed in Malaysia by RHB Investment Bank Berhad ("RHBIB"). The views and opinions in this report are our own as of the date hereof and is subject to change. If the Financial Services and Markets Act of the United Kingdom or the rules of the Financial Conduct Authority apply to a recipient, our obligations owed to such recipient therein are unaffected. RHBIB has no obligation to update its opinion or the information in this report.

Thailand

This report is issued and distributed in the Kingdom of Thailand by RHB Securities (Thailand) PCL, a licensed securities company that is authorised by the Ministry of Finance, regulated by the Securities and Exchange Commission of Thailand and is a



member of the Stock Exchange of Thailand. The Thai Institute of Directors Association has disclosed the Corporate Governance Report of Thai Listed Companies made pursuant to the policy of the Securities and Exchange Commission of Thailand. RHB Securities (Thailand) PCL does not endorse, confirm nor certify the result of the Corporate Governance Report of Thai Listed Companies.

This report is issued and distributed in Indonesia by PT RHB Sekuritas Indonesia. This research does not constitute an offering document and it should not be construed as an offer of securities in Indonesia. Any securities offered or sold, directly or indirectly, in Indonesia or to any Indonesian citizen or corporation (wherever located) or to any Indonesian resident in a manner which constitutes a public offering under Indonesian laws and regulations must comply with the prevailing Indonesian laws and regulations.

Singapore

This report is issued and distributed in Singapore by RHB Bank Berhad (through its Singapore branch) which is an exempt capital markets services entity and an exempt financial adviser regulated by the Monetary Authority of Singapore. RHB Bank Berhad (through its Singapore branch) may distribute reports produced by its respective foreign entities, affiliates or other foreign research houses pursuant to an arrangement under Regulation 32C of the Financial Advisers Regulations. Where the report is distributed in Singapore to a person who is not an Accredited Investor, Expert Investor or an Institutional Investor, RHB Bank Berhad (through its Singapore branch) accepts legal responsibility for the contents of the report to such persons only to the extent required by law. Singapore recipients should contact RHB Bank Berhad (through its Singapore branch) in respect of any matter arising from or in connection with the report.

United States

This report was prepared by RHB is meant for distribution solely and directly to "major" U.S. institutional investors as defined under, and pursuant to, the requirements of Rule 15a-6 under the U.S. Securities and Exchange Act of 1934, as amended (the "Exchange Act") via a registered U.S. broker-dealer as appointed by RHB from time to time. Accordingly, any access to this report via Bursa Marketplace or any other Electronic Services Provider is not intended for any party other than "major" US institutional investors (via a registered U.S broker-dealer), nor shall be deemed as solicitation by RHB in any manner. RHB is not registered as a broker-dealer in the United States and currently has not appointed a U.S. broker-dealer. Additionally, RHB does not offer brokerage services to U.S. persons. Any order for the purchase or sale of all securities discussed herein must be placed with and through a registered U.S. broker-dealer as appointed by RHB from time to time as required by the Exchange Act Rule 15a-6. For avoidance of doubt, RHB reiterates that it has not appointed any U.S. broker-dealer during the issuance of this report. This report is confidential and not intended for distribution to, or use by, persons other than the recipient and its employees, agents and advisors, as applicable. Additionally, where research is distributed via Electronic Service Provider, the analysts whose names appear in this report are not registered or qualified as research analysts in the United States and are not associated persons of any registered U.S. broker-dealer as appointed by RHB from time to time and therefore may not be subject to any applicable restrictions under Financial Industry Regulatory Authority ("FINRA") rules on communications with a subject company, public appearances and personal trading. Investing in any non-U.S. securities or related financial instruments discussed in this research report may present certain risks. The securities of non-U.S. issuers may not be registered with, or be subject to the regulations of, the U.S. Securities and Exchange Commission. Information on non-U.S. securities or related financial instruments may be limited. Foreign companies may not be subject to audit and reporting standards and regulatory requirements comparable to those in the United States. The financial instruments discussed in this report may not be suitable for all investors. Transactions in foreign markets may be subject to regulations that differ from or offer less protection than those in the United States.

DISCLOSURE OF CONFLICTS OF INTEREST

RHB Investment Bank Berhad, its subsidiaries (including its regional offices) and associated companies, ("RHBIB Group") form a diversified financial group, undertaking various investment banking activities which include, amongst others, underwriting, securities trading, market making and corporate finance advisory.

As a result of the same, in the ordinary course of its business, any member of the RHBIB Group, may, from time to time, have business relationships with, hold any positions in the securities and/or capital market products (including but not limited to shares, warrants, and/or derivatives), trade or otherwise effect transactions for its own account or the account of its customers or perform and/or solicit investment, advisory or other services from any of the subject company(ies) covered in this research report.

While the RHBIB Group will ensure that there are sufficient information barriers and internal controls in place where necessary, to prevent/manage any conflicts of interest to ensure the independence of this report, investors should also be aware that such conflict of interest may exist in view of the investment banking activities undertaken by the RHBIB Group as mentioned above and should exercise their own judgement before making any investment decisions.

In Singapore, investment research activities are conducted under RHB Bank Berhad (through its Singapore branch), and the disclaimers above similarly apply.

Malavsia

Save as disclosed in the following link <u>RHB Research conflict disclosures – Oct 2021</u> and to the best of our knowledge, RHBIB hereby declares that:

- RHBIB does not have a financial interest in the securities or other capital market products of the subject company(ies) covered in this report.
- 2 RHBIB is not a market maker in the securities or capital market products of the subject company(ies) covered in this report.
- 3 None of RHBIB's staff or associated person serve as a director or board member* of the subject company(ies) covered in this report *For the avoidance of doubt, the confirmation is only limited to the staff of research
- department
- RHBIB did not receive compensation for investment banking or corporate finance 4. services from the subject company in the past 12 months.
- RHBIB did not receive compensation or benefit (including gift and special cost arrangement e.g. company/issuer-sponsored and paid trip) in relation to the 5. production of this report.

Thailand

Save as disclosed in the following link RHB Research conflict disclosures - Oct 2021

- and to the best of our knowledge, RHB Securities (Thailand) PCL hereby declares that: 1. RHB Securities (Thailand) PCL does not have a financial interest in the securities
- or other capital market products of the subject company(ies) covered in this report. RHB Securities (Thailand) PCL is not a market maker in the securities or capital 2. market products of the subject company(ies) covered in this report.
- None of RHB Securities (Thailand) PCL's staff or associated person serve as a 3. director or board member i of the subject company(ies) covered in this report
- 1. *For the avoidance of doubt, the confirmation is only limited to the staff of research department
- RHB Securities (Thailand) PCL did not receive compensation for investment 4. banking or corporate finance services from the subject company in the past 12 months.
- RHB Securities (Thailand) PCL did not receive compensation or benefit (including 5. gift and special cost arrangement e.g. company/issuer-sponsored and paid trip) in relation to the production of this report.

Indonesia

- Save as disclosed in the following link <u>RHB Research conflict disclosures Oct 2021</u> and to the best of our knowledge, PT RHB Sekuritas Indonesia hereby declares that: 1. PT RHB Sekuritas Indonesia and its investment analysts, does not have any interest in the securities of the subject company(ies) covered in this report. For the avoidance of doubt, interest in securities include the following:
 - a) Holding directly or indirectly, individually or jointly own/hold securities or entitled for dividends, interest or proceeds from the sale or exercise of the subject company's securities covered in this report*; Being bound by an agreement to purchase securities or has the right to
 - b) transfer the securities or has the right to pre subscribe the securities*
 - Being bound or required to buy the remaining securities that are not c) subscribed/placed out pursuant to an Initial Public Offering*
 - d) Managing or jointly with other parties managing such parties as referred to in (a), (b) or (c) above.
- PT RHB Sekuritas Indonesia is not a market maker in the securities or capital 2.
- market products of the subject company(ies) covered in this report. None of PT RHB Sekuritas Indonesia's staff** or associated person serve as a director or board member* of the subject company(ies) covered in this report. 3
- 4. PT RHB Sekuritas Indonesia did not receive compensation for investment banking or corporate finance services from the subject company in the past 12 months.
- 5. PT RHB Sekuritas Indonesia** did not receive compensation or benefit (including gift and special cost arrangement e.g. company/issuer-sponsored and paid trip) in relation to the production of this report: Notes:

The overall disclosure is limited to information pertaining to PT RHB Sekuritas Indonesia only.

**The disclosure is limited to Research staff of PT RHB Sekuritas Indonesia only.

Singapore

Save as disclosed in the following link <u>RHB Research conflict disclosures – Oct 2021</u> and to the best of our knowledge, the Singapore Research department of RHB Bank Berhad (through its Singapore branch) hereby declares that:

- RHB Bank Berhad, its subsidiaries and/or associated companies do not make a 1. market in any issuer covered by the Singapore research analysts in this report.
- RHB Bank Berhad, its subsidiaries and/or its associated companies and its 2. analysts do not have a financial interest (including a shareholding of 1% or more) in the issuer covered by the Singapore research analysts in this report.
- 3. RHB Bank Berhad's Singapore research staff or connected persons do not serve on the board or trustee positions of the issuer covered by the Singapore research analysts in this report.
- 4. RHB Bank Berhad, its subsidiaries and/or its associated companies do not have and have not within the last 12 months had any corporate finance advisory relationship with the issuer covered by the Singapore research analysts in this report or any other relationship that may create a potential conflict of interest.
- 5. RHB Bank Berhad's Singapore research analysts, or person associated or connected to it do not have any interest in the acquisition or disposal of, the securities, specified securities based derivatives contracts or units in a collective investment scheme covered by the Singapore research analysts in this report.
- RHB Bank Berhad's Singapore research analysts do not receive any 6. compensation or benefit in connection with the production of this research report or recommendation on the issuer covered by the Singapore research analysits.

Analyst Certification

The analyst(s) who prepared this report, and their associates hereby, certify that:



(1) they do not have any financial interest in the securities or other capital market products of the subject companies mentioned in this report, except for:

Analyst	Company
-	-

(2) no part of his or her compensation was, is or will be directly or indirectly related to the specific recommendations or views expressed in this report.



KUALA LUMPUR

RHB Investment Bank Bhd

Level 3A, Tower One, RHB Centre Jalan Tun Razak Kuala Lumpur 50400 Malaysia Tel : +603 9280 8888 Fax : +603 9200 2216

BANGKOK

RHB Securities (Thailand) PCL 10th Floor, Sathorn Square Office Tower 98, North Sathorn Road, Silom Bangrak, Bangkok 10500 Thailand Tel: +66 2088 9999 Fax :+66 2088 9799

JAKARTA

PT RHB Sekuritas Indonesia

Revenue Tower, 11th Floor, District 8 - SCBD JI. Jendral Sudirman Kav 52-53 Jakarta 12190 Indonesia Tel: +6221 509 39 888 Fax: +6221 509 39 777

SINGAPORE

Fax: +65 6509 0470

RHB Bank Berhad (Singapore branch) 90 Cecil Street #04-00 RHB Bank Building Singapore 069531





CORPORATE GOVERNANCE REPORT OF THAI LISTED COMPANIES 2020

Thai Institute of DirectorsAssociation

List of Companies with "Excellent" Recognition Level



Companies by Alphabetical Order

No.	Symbol	Listed Companies
1	AAV	ASIA AVIATION PUBLIC COMPANY LIMITED
2	ADVANC	ADVANCED INFO SERVICE PUBLIC COMPANY LIMITED
3	AF	AIRA FACTORING PUBLIC COMPANY LIMITED
4	AIRA	AIRA CAPITAL PUBLIC COMPANY LIMITED
5	AKP	AKKHIE PRAKARN PUBLIC COMPANY LIMITED
6	AKR	EKARAT ENGINEERING PUBLIC COMPANY LIMITED
7	ALT	ALT TELECOM PUBLIC COMPANY LIMITED
8	AMA	AMA MARINE PUBLIC COMPANY LIMITED
9	AMATA	AMATA CORPORATION PUBLIC COMPANY LIMITED
10	AMATAV	AMATA VN PUBLIC COMPANY LIMITED
11	ANAN	ANANDA DEVELOPMENT PUBLIC COMPANY LIMITED
12	AOT	AIRPORTS OF THAILAND PUBLIC COMPANY LIMITED
13	AP	AP (THAILAND) PUBLIC COMPANY LIMITED
14	ARIP	ARIP PUBLIC COMPANY LIMITED
15	ARROW	ARROW SYNDICATE PUBLIC COMPANY LIMITED
16	ASP	ASIA PLUS GROUP HOLDINGS PUBLIC COMPANY LIMITED
17	BAFS	BANGKOK AVIATION FUEL SERVICES PCL.
18	BANPU	BANPU PUBLIC COMPANY LIMITED
19	BAY	BANK OF AYUDHYA PUBLIC COMPANY LIMITED
20	BCP	BANGCHAK CORPORATION PUBLIC COMPANY LIMITED
21	BCPG	BCPG PUBLIC COMPANY LIMITED
22	BDMS	BANGKOK DUSIT MEDICAL SERVICES PUBLIC COMPANY LIMITED
23	BEC	BEC WORLD PUBLIC COMPANY LIMITED
24	BEM	BANGKOK EXPRESSWAY AND METRO PUBLIC COMPANY LIMITED
25	BGRIM	B.GRIMM POWER PUBLIC COMPANY LIMITED
26	BIZ	BUSINESS ALIGNMENT PUBLIC COMPANY LIMITED
27	BKI	BANGKOK INSURANCE PUBLIC COMPANY LIMITED
28	BLA	BANGKOK LIFE ASSURANCE PUBLIC COMPANY LIMITED
29	BOL	BUSINESS ONLINE PUBLIC COMPANY LIMITED
30	BPP	BANPU POWER PUBLIC COMPANY LIMITED
31	BRR	BURIRAM SUGAR PUBLIC COMPANY LIMITED
32	BTS	BTS GROUP HOLDINGS PUBLIC COMPANY LIMITED
33	BWG	BETTER WORLD GREEN PUBLIC COMPANY LIMITED
34	CENTEL	CENTRAL PLAZA HOTEL PUBLIC COMPANY LIMITED
35	CFRESH	SEAFRESH INDUSTRY PUBLIC COMPANY LIMITED
36	CHEWA	CHEWATHAI PUBLIC COMPANY LIMITED
37	CHO*	CHO THAVEE PUBLIC COMPANY LIMITED
38	CIMBT	CIMB THAI BANK PUBLIC COMPANY LIMITED



No.	Symbol	Listed Companies
39	СК	CH. KARNCHANG PUBLIC COMPANY LIMITED
40	CKP	CK POWER PUBLIC COMPANY LIMITED
41	CM	CHIANGMAI FROZEN FOODS PUBLIC COMPANY LIMITED
42	CNT	CHRISTIANI & NIELSEN (THAI) PUBLIC COMPANY LIMITED
43	COL	COL PUBLIC COMPANY LIMITED
44	COMAN	COMANCHE INTERNATIONAL PUBLIC COMPANY LIMITED
45	COTTO	SCG CERAMICS PUBLIC COMPANY LIMITED
46	CPALL	CP ALL PUBLIC COMPANY LIMITED
47	CPF	CHAROEN POKPHAND FOODS PUBLIC COMPANY LIMITED
48	CPI	CHUMPORN PALM OIL INDUSTRY PUBLIC COMPANY LIMITED
49	CPN	CENTRAL PATTANA PUBLIC COMPANY LIMITED
50	CSS	COMMUNICATION AND SYSTEM SOLUTION PUBLIC COMPANY LIMITED
51	DELTA	DELTA ELECTRONICS (THAILAND) PUBLIC COMPANY LIMITED
52	DEMCO	DEMCO PUBLIC COMPANY LIMITED
53	DRT	DIAMOND BUILDING PRODUCTS PUBLIC COMPANY LIMITED
54	DTAC	TOTAL ACCESS COMMUNICATION PUBLIC COMPANY LIMITED
55	DTC	DUSIT THANI PUBLIC COMPANY LIMITED
56	DV8	DV8 PUBLIC COMPANY LIMITED
57	EA	ENERGY ABSOLUTE PUBLIC COMPANY LIMITED
58	EASTW	EASTERN WATER RESOURCES DEVELOPMENT AND MANAGEMENT PCL.
59	ECF	EAST COAST FURNITECH PUBLIC COMPANY LIMITED
60	ECL	EASTERN COMMERCIAL LEASING PUBLIC COMPANY LIMITED
61	EGCO	ELECTRICITY GENERATING PUBLIC COMPANY LIMITED
62	EPG	EASTERN POLYMER GROUP PUBLIC COMPANY LIMITED
63	ETE	EASTERN TECHNICAL ENGINEERING PUBLIC COMPANY LIMITED
64	FNS	FINANSA PUBLIC COMPANY LIMITED
65	FPI	FORTUNE PARTS INDUSTRY PUBLIC COMPANY LIMITED
66	FPT	FRASERS PROPERTY (THAILAND) PUBLIC COMPANY LIMITED
67	FSMART	FORTH SMART SERVICE PUBLIC COMPANY LIMITED
68	GBX	GLOBLEX HOLDING MANAGEMENT PUBLIC COMPANY LIMITED
69	GC	GLOBAL CONNECTIONS PUBLIC COMPANY LIMITED
70	GCAP	G CAPITAL PUBLIC COMPANY LIMITED
71	GEL	GENERAL ENGINEERING PUBLIC COMPANY LIMITED
72	GFPT	GFPT PUBLIC COMPANY LIMITED
73	GGC*	GLOBAL GREEN CHEMICALS PUBLIC COMPANY LIMITED
74	GPSC	GLOBAL POWER SYNERGY PUBLIC COMPANY LIMITED
75	GRAMMY	GMM GRAMMY PUBLIC COMPANY LIMITED
76	GUNKUL	GUNKUL ENGINEERING PUBLIC COMPANY LIMITED
77	HANA	HANA MICROELECTRONICS PUBLIC COMPANY LIMITED
78	HARN	HARN ENGINEERING SOLUTIONS PUBLIC COMPANY LIMITED
79	HMPRO	HOME PRODUCT CENTER PUBLIC COMPANY LIMITED
80	ICC	I.C.C. INTERNATIONAL PUBLIC COMPANY LIMITED
81	ICHI*	ICHITAN GROUP PUBLIC COMPANY LIMITED
82	III	TRIPLE I LOGISTICS PUBLIC COMPANY LIMITED



No.	Symbol	Listed Companies
83	ILINK	INTERLINK COMMUNICATION PUBLIC COMPANY LIMITED
84	INTUCH	INTOUCH HOLDINGS PUBLIC COMPANY LIMITED
85	IRPC	IRPC PUBLIC COMPANY LIMITED
86	IVL	INDORAMA VENTURES PUBLIC COMPANY LIMITED
87	JKN	JKN GLOBAL MEDIA PUBLIC COMPANY LIMITED
88	JSP	J.S.P. PROPERTY PUBLIC COMPANY LIMITED
89	JWD	JWD INFOLOGISTICS PUBLIC COMPANY LIMITED
90	K	KINGSMEN C.M.T.I. PUBLIC COMPANY LIMITED
91	KBANK	KASIKORNBANK PUBLIC COMPANY LIMITED
92	KCE	KCE ELECTRONICS PUBLIC COMPANY LIMITED
93	KKP	KIATNAKIN PHATRA BANK PUBLIC COMPANY LIMITED
94	KSL	KHON KAEN SUGAR INDUSTRY PUBLIC COMPANY LIMITED
95	KTB	KRUNG THAI BANK PUBLIC COMPANY LIMITED
96	KTC	KRUNGTHAI CARD PUBLIC COMPANY LIMITED
97	LANNA	THE LANNA RESOURCES PUBLIC COMPANY LIMITED
98	LH	LAND AND HOUSES PUBLIC COMPANY LIMITED
99	LHFG	LH FINANCIAL GROUP PUBLIC COMPANY LIMITED
100	LIT	LEASE IT PUBLIC COMPANY LIMITED
101	LPN	L.P.N. DEVELOPMENT PUBLIC COMPANY LIMITED
102	MAKRO	SIAM MAKRO PUBLIC COMPANY LIMITED
103	MALEE	MALEE GROUP PUBLIC COMPANY LIMITED
104	MBK	MBK PUBLIC COMPANY LIMITED
105	MBKET	MAYBANK KIM ENG SECURITIES (THAILAND) PUBLIC COMPANY LIMITED
106	MC	MC GROUP PUBLIC COMPANY LIMITED
107	MCOT	MCOT PUBLIC COMPANY LIMITED
108	METCO	MURAMOTO ELECTRON (THAILAND) PUBLIC COMPANY LIMITED
109	MFEC	MFEC PUBLIC COMPANY LIMITED
110	MINT	MINOR INTERNATIONAL PUBLIC COMPANY LIMITED
111	MONO	MONO NEXT PUBLIC COMPANY LIMITED
112	MOONG	MOONG PATTANA INTERNATIONAL PUBLIC COMPANY LIMITED
113	MSC	METRO SYSTEMS CORPORATION PUBLIC COMPANY LIMITED
114	MTC	MUANGTHAI CAPITAL PUBLIC COMPANY LIMITED
115	NCH	N. C. HOUSING PUBLIC COMPANY LIMITED
116	NCL	NCL INTERNATIONAL LOGISTICS PUBLIC COMPANY LIMITED
117	NEP	NEP REALTY AND INDUSTRY PUBLIC COMPANY LIMITED
118	NKI	THE NAVAKIJ INSURANCE PUBLIC COMPANY LIMITED
119	NOBLE*	NOBLE DEVELOPMENT PUBLIC COMPANY LIMITED
120	NSI	NAM SENG INSURANCE PUBLIC COMPANY LIMITED
121	NVD	NIRVANA DAII PUBLIC COMPANY LIMITED
122	NYT	NAMYONG TERMINAL PUBLIC COMPANY LIMITED
123	OISHI	OISHI GROUP PUBLIC COMPANY LIMITED
124	ORI	ORIGIN PROPERTY PUBLIC COMPANY LIMITED
125	ОТО	ONE TO ONE CONTACTS PUBLIC COMPANY LIMITED
126	PAP	PACIFIC PIPE PUBLIC COMPANY LIMITED



No.	Symbol	Listed Companies
127	PCSGH	P.C.S. MACHINE GROUP HOLDING PUBLIC COMPANY LIMITED
128	PDJ	PRANDA JEWELRY PUBLIC COMPANY LIMITED
129	PG	PEOPLE'S GARMENT PUBLIC COMPANY LIMITED
130	PHOL	PHOL DHANYA PUBLIC COMPANY LIMITED
131	PLANB	PLAN B MEDIA PUBLIC COMPANY LIMITED
132	PLANET	PLANET COMMUNICATIONS ASIA PUBLIC COMPANY LIMITED
133	PLAT	THE PLATINUM GROUP PUBLIC COMPANY LIMITED
134	PORT	SAHATHAI TERMINAL PUBLIC COMPANY LIMITED
135	PPS	PROJECT PLANNING SERVICE PUBLIC COMPANY LIMITED
136	PR9	PRARAM 9 HOSPITAL PUBLIC COMPANY LIMITED
137	PREB	PRE-BUILT PUBLIC COMPANY LIMITED
138	PRG	PATUM RICE MILL AND GRANARY PUBLIC COMPANY LIMTED
139	PRM	PRIMA MARINE PUBLIC COMPANY LIMITED
140	PSH	PRUKSA HOLDING PUBLIC COMPANY LIMITED
141	PSL	PRECIOUS SHIPPING PUBLIC COMPANY LIMITED
142	PTG	PTG ENERGY PUBLIC COMPANY LIMITED
143	PTT	PTT PUBLIC COMPANY LIMITED
144	PTTEP	PTT EXPLORATION AND PRODUCTION PUBLIC COMPANY LIMITED
145	PTTGC	PTT GLOBAL CHEMICAL PUBLIC COMPANY LIMITED
146	PYLON	PYLON PUBLIC COMPANY LIMITED
147	Q-CON	QUALITY CONSTRUCTION PRODUCTS PUBLIC COMPANY LIMITED
148	QH	QUALITY HOUSES PUBLIC COMPANY LIMITED
149	QTC	QTC ENERGY PUBLIC COMPANY LIMITED
150	RATCH	RATCH GROUP PUBLIC COMPANY LIMITED
151	RS	RS PUBLIC COMPANY LIMITED
152	S	SINGHA ESTATE PUBLIC COMPANY LIMITED
153	S & J	S & J INTERNATIONAL ENTERPRISES PUBLIC COMPANY LIMITED
154	SAAM	SAAM ENERGY DEVELOPMENT PUBLIC COMPANY LIMITED
155	SABINA	SABINA PUBLIC COMPANY LIMITED
156	SAMART	SAMART CORPORATION PUBLIC COMPANY LIMITED
157	SAMTEL	SAMART TELCOMS PUBLIC COMPANY LIMITED
158	SAT	SOMBOON ADVANCE TECHNOLOGY PUBLIC COMPANY LIMITED
159	SC	SC ASSET CORPORATION PUBLIC COMPANY LIMITED
160	SCB	THE SIAM COMMERCIAL BANK PUBLIC COMPANY LIMITED
161	SCC	THE SIAM CEMENT PUBLIC COMPANY LIMITED
162	SCCC	SIAM CITY CEMENT PUBLIC COMPANY LIMITED
163	SCG	SAHACOGEN (CHONBURI) PUBLIC COMPANY LIMITED
164	SCN	SCAN INTER PUBLIC COMPANY LIMITED
165	SDC	SAMART DIGITAL PUBLIC COMPANY LIMITED
166	SEAFCO	SEAFCO PUBLIC COMPANY LIMITED
167	SEAOIL	SEA OIL PUBLIC COMPANY LIMITED
168	SE-ED	SE-EDUCATION PUBLIC COMPANY LIMITED
169	SELIC	SELIC CORP PUBLIC COMPANY LIMITED
170	SENA	SENADEVELOPMENT PUBLIC COMPANY LIMITED



No.	Symbol	Listed Companies
171	SIRI	SANSIRI PUBLIC COMPANY LIMITED
172	SIS	SIS DISTRIBUTION (THAILAND) PUBLIC COMPANY LIMITED
173	SITHAI	SRITHAI SUPERWARE PUBLIC COMPANY LIMITED
174	SMK	SYN MUN KONG INSURANCE PUBLIC COMPANY LIMITED
175	SMPC	SAHAMITR PRESSURE CONTAINER PUBLIC COMPANY LIMITED
176	SNC	SNC FORMER PUBLIC COMPANY LIMITED
177	SONIC	SONIC INTERFREIGHT PUBLIC COMPANY LIMITED
178	SORKON	S. KHONKAEN FOODS PUBLIC COMPANY LIMITED
179	SPALI	SUPALAI PUBLIC COMPANY LIMITED
180	SPI	SAHA PATHANA INTER-HOLDING PUBLIC COMPANY LIMITED
181	SPRC	STAR PETROLEUM REFINING PUBLIC COMPANY LIMITED
182	SPVI	S P V I PUBLIC COMPANY LIMITED
183	SSSC	SIAM STEEL SERVICE CENTER PUBLIC COMPANY LIMITED
184	SST	SUB SRI THAI PUBLIC COMPANY LIMITED
185	STA	SRI TRANG AGRO-INDUSTRY PUBLIC COMPANY LIMITED
186	SUSCO	SUSCO PUBLIC COMPANY LIMITED
187	SUTHA	GOLDEN LIME PUBLIC COMPANY LIMITED
188	SVI*	SVI PUBLIC COMPANY LIMITED
189	SYMC	SYMPHONY COMMUNICATION PUBLIC COMPANY LIMITED
190	SYNTEC	SYNTEC CONSTRUCTION PUBLIC COMPANY LIMITED
191	TACC	T.A.C. CONSUMER PUBLIC COMPANY LIMITED
192	TASCO	TIPCO ASPHALT PUBLIC COMPANY LIMITED
193	TCAP	THANACHART CAPITAL PUBLIC COMPANY LIMITED
194	TFMAMA	THAI PRESIDENT FOODS PUBLIC COMPANY LIMITED
195	THANA	THANASIRI GROUP PUBLIC COMPANY LIMITED
196	THANI	RATCHTHANI LEASING PUBLIC COMPANY LIMITED
197	THCOM	THAICOM PUBLIC COMPANY LIMITED
198	THG	THONBURI HEALTHCARE GROUP PUBLIC COMPANY LIMITED
199	THIP	THANTAWAN INDUSTRY PUBLIC COMPANY LIMITED
200	THRE	THAI REINSURANCE PUBLIC COMPANY LIMITED
201	THREL	THAIRE LIFE ASSURANCE PUBLIC COMPANY LIMITED
202	TIP	DHIPAYA INSURANCE PUBLIC COMPANY LIMITED
203	TIPCO	TIPCO FOODS PUBLIC COMPANY LIMITED
204	TISCO	TISCO FINANCIAL GROUP PUBLIC COMPANY LIMITED
205	TK	THITIKORN PUBLIC COMPANY LIMITED
206	TKT	T.KRUNGTHAI INDUSTRIES PUBLIC COMPANY LIMITED
207	TMB	TMB BANK PUBLIC COMPANY LIMITED
208	TMILL	T S FLOUR MILL PUBLIC COMPANY LIMITED
209	TNDT	THAI NONDESTRUCTIVE TESTING PUBLIC COMPANY LIMITED
210	TNL	THANULUX PUBLIC COMPANY LIMITED
211	TOA	TOA PAINT (THAILAND) PUBLIC COMPANY LIMITED
212	TOP	THAI OIL PUBLIC COMPANY LIMITED
213	TPBI	TPBI PUBLIC COMPANY LIMITED
214	TQM	TQM CORPORATION PUBLIC COMPANY LIMITED



No.	Symbol	Listed Companies
215	TRC	TRC CONSTRUCTION PUBLIC COMPANY LIMITED
216	TRUE	TRUE CORPORATION PUBLIC COMPANY LIMITED
217	TSC	THAI STEEL CABLE PUBLIC COMPANY LIMITED
218	TSR	THIENSURAT PUBLIC COMPANY LIMITED
219	TSTE	THAI SUGAR TERMINAL PUBLIC COMPANY LIMITED
220	TSTH	TATA STEEL (THAILAND) PUBLIC COMPANY LIMITED
221	TTA	THORESEN THAI AGENCIES PUBLIC COMPANY LIMITED
222	TTCL	TTCL PUBLIC COMPANY LIMITED
223	TTW	TTW PUBLIC COMPANY LIMITED
224	TU	THAI UNION GROUP PUBLIC COMPANY LIMITED
225	TVD	TV DIRECT PUBLIC COMPANY LIMITED
226	TVI	THAIVIVAT INSURANCE PUBLIC COMPANY LIMITED
227	TVO	THAI VEGETABLE OIL PUBLIC COMPANY LIMITED
228	TWPC	THAI WAH PUBLIC COMPANY LIMITED
229	U	U CITY PUBLIC COMPANY LIMITED
230	UAC	UAC GLOBAL PUBLIC COMPANY LIMITED
231	UBIS	UBIS (ASIA) PUBLIC COMPANY LIMITED
232	UV	UNIVENTURES PUBLIC COMPANY LIMITED
233	VGI	VGI PUBLIC COMPANY LIMITED
234	VIH	SRIVICHAIVEJVIVAT PUBLIC COMPANY LIMITED
235	WACOAL	THAI WACOAL PUBLIC COMPANY LIMITED
236	WAVE	WAVE ENTERTAINMENT PUBLIC COMPANY LIMITED
237	WHA	WHA CORPORATION PUBLIC COMPANY LIMITED
238	WHAUP	WHA UTILITIES AND POWER PUBLIC COMPANY LIMITED
239	WICE	WICE LOGISTICS PUBLIC COMPANY LIMITED
240	WINNER	WINNER GROUP ENTERPRISE PUBLIC COMPANY LIMITED



List of Companies with "Very Good" Recognition Level



Companies by Alphabetical Order

No.	Symbol	Listed Companies
1	2S	2S METAL PUBLIC COMPANY LIMITED
2	ABM	ASIA BIOMASS PUBLIC COMPANY LIMITED
3	ACE	ABSOLUTE CLEAN ENERGY PUBLIC COMPANY LIMITED
4	ACG	AUTOCORP HOLDING PUBLIC COMPANY LIMITED
5	ADB	APPLIED DB PUBLIC COMPANY LIMITED
6	AEC	AEC SECURITIES PUBLIC COMPANY LIMITED
7	AEONTS	AEON THANA SINSAP (THAILAND) PUBLIC COMPANY LIMITED
8	AGE	ASIA GREEN ENERGY PUBLIC COMPANY LIMITED
9	AH	AAPICO HITECH PUBLIC COMPANY LIMITED
10	AHC	AIKCHOL HOSPITAL PUBLIC COMPANY LIMITED
11	AIT	ADVANCED INFORMATION TECHNOLOGY PUBLIC CO.,LTD.
12	ALLA	ALLA PUBLIC COMPANY LIMITED
13	AMANAH	AMANAH LEASING PUBLIC COMPANY LIMITED
14	AMARIN	AMARIN PRINTING AND PUBLISHING PUBLIC COMPANY LIMITED
15	APCO	ASIAN PHYTOCEUTICALS PUBLIC COMPANY LIMITED
16	APCS	ASIA PRECISION PUBLIC COMPANY LIMITED
17	APURE	AGRIPURE HOLDINGS PUBLIC COMPANY LIMITED
18	AQUA	AQUA CORPORATION PUBLIC COMPANY LIMITED
19	ASAP	SYNERGETIC AUTO PERFORMANCE PUBLIC COMPANY LIMITED
20	ASEFA	ASEFA PUBLIC COMPANY LIMITED
21	ASIA	ASIA HOTEL PUBLIC COMPANY LIMITED
22	ASIAN	ASIAN SEA CORPORATION PUBLIC COMPANY LIMITED
23	ASIMAR	ASIAN MARINE SERVICES PUBLIC COMPANY LIMITED
24	ASK	ASIA SERMKIJ LEASING PUBLIC COMPANY LIMITED
25	ASN	ASN BROKER PUBLIC COMPANY LIMITED
26	ATP30	ATP30 PUBLIC COMPANY LIMITED
27	AUCT	UNION AUCTION PUBLIC COMPANY LIMITED
28	AWC	ASSET WORLD CORP PUBLIC COMPANY LIMITED
29	AYUD	ALLIANZ AYUDHYA CAPITAL PUBLIC COMPANY LIMITED
30	В	BEGISTICS PUBLIC COMPANY LIMITED
31	BA	BANGKOK AIRWAYS PUBLIC COMPANY LIMITED
32	BAM	BANGKOK COMMERCIAL ASSET MANAGEMENT PUBLIC COMPANY LIMITED
33	BBL	BANGKOK BANK PUBLIC COMPANY LIMITED
34	BFIT	SRISAWAD FINANCE PUBLIC COMPANY LIMITED
35	BGC	BG CONTAINER GLASS PUBLIC COMPANY LIMITED
36	BJC	BERLI JUCKER PUBLIC COMPANY LIMITED
37	BJCHI	BJC HEAVY INDUSTRIES PUBLIC COMPANY LIMITED
38	BROOK	THE BROOKER GROUP PUBLIC COMPANY LIMITED



No.	Symbol	Listed Companies
39	BTW	BT WEALTH INDUSTRIES PUBLIC COMPANY LIMITED
40	CBG	CARABAO GROUP PUBLIC COMPANY LIMITED
41	CEN	CAPITAL ENGINEERING NETWORK PUBLIC COMPANY LIMITED
42	CGH	COUNTRY GROUP HOLDINGS PUBLIC COMPANY LIMITED
43	CHARAN	CHARAN INSURANCE PUBLIC COMPANY LIMITED
44	CHAYO	CHAYO GROUP PUBLIC COMPANY LIMITED
45	CHG	CHULARAT HOSPITAL PUBLIC COMPANY LIMITED
46	CHOTI	KIANG HUAT SEA GULL TRADING FROZEN FOOD PUBLIC CO., LTD.
47	CHOW	CHOW STEEL INDUSTRIES PUBLIC COMPANY LIMITED
48	CI	CHARN ISSARA DEVELOPMENT PUBLIC COMPANY LIMITED
49	CIG	C.I.GROUP PUBLIC COMPANY LIMITED
50	CMC	CHAOPRAYAMAHANAKORN PUBLIC COMPANY LIMITED
51	COLOR	SALEE COLOUR PUBLIC COMPANY LIMITED
52	COM7	COM7 PUBLIC COMPANY LIMITED
53	CPL	CPL GROUP PUBLIC COMPANY LIMITED
54	CRC	CENTRAL RETAIL CORPORATION PUBLIC COMPANY LIMITED
55	CRD	CHIANGMAI RIMDOI PUBLIC COMPANY LIMITED
56	CSC	CROWN SEAL PUBLIC COMPANY LIMITED
57	CSP	CSP STEEL CENTER PUBLIC COMPANY LIMITED
58	CWT	CHAI WATANA TANNERY GROUP PUBLIC COMPANY LIMITED
59	DCC	DYNASTY CERAMIC PUBLIC COMPANY LIMITED
60	DCON	DCON PRODUCTS PUBLIC COMPANY LIMITED
61	DDD	DO DAY DREAM PUBLIC COMPANY LIMITED
62	DOD	DOD BIOTECH PUBLIC COMPANY LIMITED
63	DOHOME	DOHOME PUBLIC COMPANY LIMITED
64	EASON	EASON & CO PUBLIC COMPANY LIMITED
65	EE	ETERNAL ENERGY PUBLIC COMPANY LIMITED
66	ERW	THE ERAWAN GROUP PUBLIC COMPANY LIMITED
67	ESTAR	EASTERN STAR REAL ESTATE PUBLIC COMPANY LIMITED
68	FE	FAR EAST FAME LINE DDB PUBLIC COMPANY LIMITED
69	FLOYD	FLOYD PUBLIC COMPANY LIMITED
70	FN	FN FACTORY OUTLET PUBLIC COMPANY LIMITED
71	FORTH	FORTH CORPORATION PUBLIC COMPANY LIMITED
72	FSS	FINANSIA SYRUS SECURITIES PUBLIC COMPANY LIMITED
73	FTE	FIRETRADE ENGINEERING PUBLIC COMPANY LIMITED
74	FVC	FILTER VISION PUBLIC COMPANY LIMITED
75	GENCO	GENERAL ENVIRONMENTAL CONSERVATION PUBLIC CO., LTD.
76	GJS	G J STEEL PUBLIC COMPANY LIMITED
77	GL*	GROUP LEASE PUBLIC COMPANY LIMITED
78	GLAND	GRAND CANAL LAND PUBLIC COMPANY LIMITED
79	GLOBAL	SIAM GLOBAL HOUSE PUBLIC COMPANY LIMITED
80	GLOCON	GLOBAL CONSUMER PUBLIC COMPANY LIMITED
81	GPI	GRAND PRIX INTERNATIONAL PUBLIC COMPANY LIMITED
82	GULF	GULF ENERGY DEVELOPMENT PUBLIC COMPANY LIMITED
	305	



No.	Symbol	Listed Companies
83	GYT	GOODYEAR (THAILAND) PUBLIC COMPANY LIMITED
84	HPT	HOME POTTERY PUBLIC COMPANY LIMITED
85	HTC	HAAD THIP PUBLIC COMPANY LIMITED
86	ICN	INFORMATION AND COMMUNICATION NETWORKS PUBLIC COMPANY LIMITED
87	IFS	IFS CAPITAL (THAILAND) PUBLIC COMPANY LIMITED
88	ILM	INDEX LIVING MALL PUBLIC COMPANY LIMITED
89	IMH	INTERMEDICAL CARE AND LAB HOSPITAL PUBLIC COMPANY LIMITED
90	INET	INTERNET THAILAND PUBLIC COMPANY LIMITED
91	INSURE	INDARA INSURANCE PUBLIC COMPANY LIMITED
92	IRC	INOUE RUBBER (THAILAND) PUBLIC COMPANY LIMITED
93	IRCP	INTERNATIONAL RESEARCH CORPORATION PUBLIC CO., LTD.
94	IT	IT CITY PUBLIC COMPANY LIMITED
95	ITD*	ITALIAN-THAI DEVELOPMENT PUBLIC COMPANY LIMITED
96	ITEL	INTERLINK TELECOM PUBLIC COMPANY LIMITED
97	J	JAS ASSET PUBLIC COMPANY LIMITED
98	JAS	JASMINE INTERNATIONAL PUBLIC COMPANY LIMITED
99	JCK	JCK INTERNATIONAL PUBLIC COMPANY LIMITED
100	JCKH	JCK HOSPITALITY PUBLIC COMPANY LIMITED
101	JMART	JAY MART PUBLIC COMPANY LIMITED
102	JMT	JMT NETWORK SERVICES PUBLIC COMPANY LIMITED
103	KBS	KHONBURI SUGAR PUBLIC COMPANY LIMITED
104	KCAR	KRUNGTHAI CAR RENT AND LEASE PUBLIC COMPANY LIMITED
105	KGI	KGI SECURITIES (THAILAND) PUBLIC COMPANY LIMITED
106	KIAT*	KIATTANA TRANSPORT PUBLIC COMPANY LIMITED
107	KOOL	MASTERKOOL INTERNATIONAL PUBLIC COMPANY LIMITED
108	KTIS	KASET THAI INTERNATIONAL SUGAR CORPORATION PUBLIC COMPANY LIMITED
109	KWC	KRUNGDHEP SOPHON PUBLIC COMPANY LIMITED
110	KWM	K. W. METAL WORK PUBLIC COMPANY LIMITED
111	L&E	LIGHTING & EQUIPMENT PUBLIC COMPANY LIMITED
112	LALIN	LALIN PROPERTY PUBLIC COMPANY LIMITED
113	LDC	LDC DENTAL PUBLIC COMPANY LIMITED
114	LHK	LOHAKIT METAL PUBLIC COMPANY LIMITED
115	LOXLEY	LOXLEY PUBLIC COMPANY LIMITED
116	LPH	LADPRAO GENERAL HOSPITAL PUBLIC COMPANY LIMITED
117	LRH	LAGUNA RESORTS & HOTELS PUBLIC COMPANY LIMITED
118	LST	LAM SOON (THAILAND) PUBLIC COMPANY LIMITED
119	М	MK RESTAURANT GROUP PUBLIC COMPANY LIMITED
120	MACO	MASTER AD PUBLIC COMPANY LIMITED
121	MAJOR	MAJOR CINEPLEX GROUP PUBLIC COMPANY LIMITED
122	MBAX	MULTIBAX PUBLIC COMPANY LIMITED
123	MEGA	MEGA LIFESCIENCES PUBLIC COMPANY LIMITED
124	META	META CORPORATION PUBLIC COMPANY LIMITED
125	MFC	MFC ASSET MANAGEMENT PUBLIC COMPANY LIMITED
		program Report of Thei Listed Companies 2020

Corporate Governance Report of Thai Listed Companies 2020

No.	Symbol	Listed Companies
126	MGT	MEGACHEM (THAILAND) PUBLIC COMPANY LIMITED
127	MILL	MILLCON STEEL PUBLIC COMPANY LIMITED
128	MITSIB	MITSIB LEASING PUBLIC COMPANY LIMITED
129	MK	M.K. REAL ESTATE DEVELOPMENT PUBLIC COMPANY LIMITED
130	MODERN	MODERNFORM GROUP PUBLIC COMPANY LIMITED
131	MTI	MUANG THAI INSURANCE PUBLIC COMPANY LIMITED
132	MVP	M VISION PUBLIC COMPANY LIMITED
133	NETBAY	NETBAY PUBLIC COMPANY LIMITED
134	NEX	NEX POINT PUBLIC COMPANY LIMITED
135	NINE	NATION INTERNATIONAL EDUTAINMENT PUBLIC COMPANY LIMITED
136	NTV	NONTHAVEJ HOSPITAL PUBLIC COMPANY LIMITED
137	NWR	NAWARAT PATANAKARN PUBLIC COMPANY LIMITED
138	000	O.C.C. PUBLIC COMPANY LIMITED
139	OGC	OCEAN GLASS PUBLIC COMPANY LIMITED
140	OSP	OSOTSPA PUBLIC COMPANY LIMITED
141	PATO	PATO CHEMICAL INDUSTRY PUBLIC COMPANY LIMITED
142	PB	PRESIDENT BAKERY PUBLIC COMPANY LIMITED
143	PDG	PRODIGY PUBLIC COMPANY LIMITED
144	PDI	PADAENG INDUSTRY PUBLIC COMPANY LIMITED
145	PICO	PICO THAILAND PUBLIC COMPANY LIMITED
146	PIMO	PIONEER MOTOR PUBLIC COMPANY LIMITED
147	PJW	PANJAWATTANA PLASTIC PUBLIC COMPANY LIMITED
148	PL	PHATRA LEASING PUBLIC COMPANY LIMITED
149	PM	PREMIER MARKETING PUBLIC COMPANY LIMITED
150	PPP	PREMIER PRODUCTS PUBLIC COMPANY LIMITED
151	PRIN	PRINSIRI PUBLIC COMPANY LIMITED
152	PRINC	PRINCIPAL CAPITAL PUBLIC COMPANY LIMITED
153	PSTC	POWER SOLUTION TECHNOLOGIES PUBLIC COMPANY LIMITED
154	PT	PREMIER TECHNOLOGY PUBLIC COMPANY LIMITED
155	QLT	QUALITECH PUBLIC COMPANY LIMITED
156	RCL	REGIONAL CONTAINER LINES PUBLIC COMPANY LIMITED
157	RICHY	RICHY PLACE 2002 PUBLIC COMPANY LIMITED
158	RML	RAIMON LAND PUBLIC COMPANY LIMITED
159	RPC	RPCG PUBLIC COMPANY LIMITED
160	RWI	RAYONG WIRE INDUSTRIES PUBLIC COMPANY LIMITED
161	S11	S 11 GROUP PUBLIC COMPANY LIMITED
162	SALEE	SALEE INDUSTRY PUBLIC COMPANY LIMITED
163	SAMCO	SAMMAKORN PUBLIC COMPANY LIMITED
164	SANKO	SANKO DIECASTING (THAILAND) PUBLIC COMPANY LIMITED
165	SAPPE	SAPPE PUBLIC COMPANY LIMITED
166	SAWAD	SRISAWAD CORPORATION PUBLIC COMPANY LIMITED
167	SCI	SCI ELECTRIC PUBLIC COMPANY LIMITED
168	SCP	SOUTHERN CONCRETE PILE PUBLIC COMPANY LIMITED
169	SE	SIAMEAST SOLUTIONS PUBLIC COMPANY LIMITED



No.	Symbol	Listed Companies
170	SEG	THAI GROUP HOLDINGS PUBLIC COMPANY LIMITED
171	SFP	SIAM FOOD PRODUCTS PUBLIC COMPANY LIMITED
172	SGF	SGF CAPITAL PUBLIC COMPANY LIMITED
173	SHR	S HOTELS AND RESORTS PUBLIC COMPANY LIMITED
174	SIAM	SIAM STEEL INTERNATIONAL PUBLIC COMPANY LIMITED
175	SINGER	SINGER THAILAND PUBLIC COMPANY LIMITED
176	SKE	SAKOL ENERGY PUBLIC COMPANY LIMITED
177	SKR	SIKARIN PUBLIC COMPANY LIMITED
178	SKY	SKY ICT PUBLIC COMPANY LIMITED
179	SMIT	SAHAMIT MACHINERY PUBLIC COMPANY LIMITED
180	SMT	STARS MICROELECTRONICS (THAILAND) PUBLIC COMPANY LIMITED
181	SNP	S & P SYNDICATE PUBLIC COMPANY LIMITED
182	SPA	SIAM WELLNESS GROUP PUBLIC COMPANY LIMITED
183	SPC	SAHA PATHANAPIBUL PUBLIC COMPANY LIMITED
184	SPCG	SPCG PUBLIC COMPANY LIMITED
185	SR	SIAMRAJ PUBLIC COMPANY LIMITED
186	SRICHA	SRIRACHA CONSTRUCTION PUBLIC COMPANY LIMITED
187	SSC	SERMSUK PUBLIC COMPANY LIMITED
188	SSF	SURAPON FOODS PUBLIC COMPANY LIMITED
189	STANLY	THAI STANLEY ELECTRIC PUBLIC COMPANY LIMITED
190	STI	STONEHENGE INTER PUBLIC COMPANY LIMITED
191	STPI	STP&I PUBLIC COMPANY LIMITED
192	SUC	SAHA-UNION PUBLIC COMPANY LIMITED
193	SUN	SUNSWEET PUBLIC COMPANY LIMITED
194	SYNEX	SYNNEX (THAILAND) PUBLIC COMPANY LIMITED
195	Т	T ENGINEERING CORPORATION PUBLIC COMPANY LIMITED
196	TAE	THAI AGRO ENERGY PUBLIC COMPANY LIMITED
197	TAKUNI	TAKUNI GROUP PUBLIC COMPANY LIMITED
198	TBSP	TBSP PUBLIC COMPANY LIMITED
199	TCC	THAI CAPITAL CORPORATION PUBLIC COMPANY LIMITED
200	TCMC	TCM CORPORATION PUBLIC COMPANY LIMITED
201	TEAM	TEAM PRECISION PUBLIC COMPANY LIMITED
202	TEAMG	TEAM CONSULTING ENGINEERING AND MANAGEMENT PUBLIC COMPANY LIMITED
203	TFG	THAIFOODS GROUP PUBLIC COMPANY LIMITED
204	TIGER	THAI ENGER HOLDING PUBLIC COMPANY LIMITED
205	TITLE	RHOM BHO PROPERTY PUBLIC COMPANY LIMITED
206	TKN	TAOKAENOI FOOD & MARKETING PUBLIC COMPANY LIMITED
207	TKS	T.K.S. TECHNOLOGIES PUBLIC COMPANY LIMITED
208	ТМ	TECHNO MEDICAL PUBLIC COMPANY LIMITED
209	TMC	T.M.C. INDUSTRIAL PUBLIC COMPANY LIMITED
210	TMD	THAI METAL DRUM MANUFACTURING PUBLIC COMPANY LIMITED
211	TMI	TEERA-MONGKOL INDUSTRY PUBLIC COMPANY LIMITED
212	TMT	TMT STEEL PUBLIC COMPANY LIMITED



No.	SYMBOL	Listed Companies
213	TNITY	TRINITY WATTHANA PUBLIC COMPANY LIMITED
214	TNP	THANAPIRIYA PUBLIC COMPANY LIMITED
215	TNR	THAI NIPPON RUBBER INDUSTRY PUBLIC COMPANY LIMITED
216	TOG	THAI OPTICAL GROUP PUBLIC COMPANY LIMITED
217	TPA	THAI POLY ACRYLIC PUBLIC COMPANY LIMITED
218	TPAC	THAI PLASPAC PUBLIC COMPANY LIMITED
219	TPCORP	TEXTILE PRESTIGE PUBLIC COMPANY LIMITED
220	TPOLY	THAI POLYCONS PUBLIC COMPANY LIMITED
221	TPS	THE PRACTICAL SOLUTION PUBLIC COMPANY LIMITED
222	TRITN	TRITON HOLDING PUBLIC COMPANY LIMITED
223	TRT	TIRATHAI PUBLIC COMPANY LIMITED
224	TRU	THAI RUNG UNION CAR PUBLIC COMPANY LIMITED
225	TSE	THAI SOLAR ENERGY PUBLIC COMPANY LIMITED
226	TVT	TV THUNDER PUBLIC COMPANY LIMITED
227	TWP	THAI WIRE PRODUCTS PUBLIC COMPANY LIMITED
228	UEC	UNIMIT ENGINEERING PUBLIC COMPANY LIMITED
229	UMI	THE UNION MOSAIC INDUSTRY PUBLIC COMPANY LIMITED
230	UOBKH	UOB KAY HIAN SECURITIES (THAILAND) PUBLIC COMPANY LIMITED
231	UP	UNION PLASTIC PUBLIC COMPANY LIMITED
232	UPF	UNION PIONEER PUBLIC COMPANY LIMITED
233	UPOIC	UNITED PALM OIL INDUSTRY PUBLIC COMPANY LIMITED
234	UT	UNION TEXTILE INDUSTRIES PUBLIC COMPANY LIMITED
235	UTP	UNITED PAPER PUBLIC COMPANY LIMITED
236	UWC	UA WITHYA PUBLIC COMPANY LIMITED
237	VL	V.L. ENTERPRISE PUBLIC COMPANY LIMITED
238	VNT	VINYTHAI PUBLIC COMPANY LIMITED
239	VPO	VICHITBHAN PALMOIL PUBLIC COMPANY LIMITED
240	WIIK	WIIK PUBLIC COMPANY LIMITED
241	WP	WP ENERGY PUBLIC COMPANY LIMITED
242	XO	EXOTIC FOOD PUBLIC COMPANY LIMITED
243	YUASA	YUASA BATTERY (THAILAND) PUBLIC COMPANY LIMITED
244	ZEN	ZEN CORPORATION GROUP PUBLIC COMPANY LIMITED
245	ZIGA	ZIGA INNOVATION PUBLIC COMPANY LIMITED
246	ZMICO	SEAMICO SECURITIES PUBLIC COMPANY LIMITED

List of Companies with "Good" Recognition Level



Companies by Alphabetical Order

No.	SYMBOL	Listed Companies
1	7UP	SEVEN UTILITIES AND POWER PUBLIC COMPANY LIMITED
2	А	AREEYA PROPERTY PUBLIC COMPANY LIMITED
3	ABICO	ABICO HOLDINGS PUBLIC COMPANY LIMITED
4	AJ	A.J. PLAST PUBLIC COMPANY LIMITED
5	ALL	ALL INSPIRE DEVELOPMENT PUBLIC COMPANY LIMITED
6	ALUCON	ALUCON PUBLIC COMPANY LIMITED
7	AMC*	ASIA METAL PUBLIC COMPANY LIMITED
8	APP	APPLICAD PUBLIC COMPANY LIMITED
9	ARIN	ARINSIRI LAND PUBLIC COMPANY LIMITED
10	AS	ASIASOFT CORPORATION PUBLIC COMPANY LIMITED
11	AU	AFTER YOU PUBLIC COMPANY LIMITED
12	B52	B-52 CAPITAL PUBLIC COMPANY LIMITED
13	BC	BOUTIQUE CORPORATION PUBLIC COMPANY LIMITED
14	BCH	BANGKOK CHAIN HOSPITAL PUBLIC COMPANY LIMITED
15	BEAUTY	BEAUTY COMMUNITY PUBLIC COMPANY LIMITED
16	BGT	BGT CORPORATION PUBLIC COMPANY LIMITED
17	BH	BUMRUNGRAD HOSPITAL PUBLIC COMPANY LIMITED
18	BIG	BIG CAMERA CORPORATION PUBLIC COMPANY LIMITED
19	BKD	BANGKOK DEC-CON PUBLIC COMPANY LIMITED
20	BLAND	BANGKOK LAND PUBLIC COMPANY LIMITED
21	BM	BANGKOK SHEET METAL PUBLIC COMPANY LIMITED
22	BR	BANGKOK RANCH PUBLIC COMPANY LIMITED
23	BROCK	BAAN ROCK GARDEN PUBLIC COMPANY LIMITED
24	BSBM	BANGSAPHAN BARMILL PUBLIC COMPANY LIMITED
25	BSM	BUILDERSMART PUBLIC COMPANY LIMITED
26	BTNC	BOUTIQUE NEWCITY PUBLIC COMPANY LIMITED
27	CAZ	CAZ (THAILAND) PUBLIC COMPANY LIMITED
28	CCP	CHONBURI CONCRETE PRODUCT PUBLIC COMPANY LIMITED
29	CGD	COUNTRY GROUP DEVELOPMENT PUBLIC COMPANY LIMITED
30	CITY	CITY STEEL PUBLIC COMPANY LIMITED
31	CMAN	CHEMEMAN PUBLIC COMPANY LIMITED
32	CMO	CMO PUBLIC COMPANY LIMITED
33	CMR	CHIANG MAI RAM MEDICAL BUSINESS PUBLIC COMPANY LIMITED
34	CPT	CPT DRIVES AND POWER PUBLIC COMPANY LIMITED
35	CPW	COPPERWIRED PUBLIC COMPANY LIMITED
36	CRANE	CHU KAI PUBLIC COMPANY LIMITED
37	CSR	CITY SPORTS AND RECREATION PUBLIC COMPANY LIMITED
38	D	DENTAL CORPORATION PUBLIC COMPANY LIMITED
39	EKH	EKACHAI MEDICAL CARE PUBLIC COMPANY LIMITED



No.	SYMBOL	Listed Companies		
40	EP	EASTERN POWER GROUP PUBLIC COMPANY LIMITED		
41	ESSO	ESSO (THAILAND) PUBLIC COMPANY LIMITED		
42	FMT	FURUKAWA METAL (THAILAND) PUBLIC COMPANY LIMITED		
43	GIFT	GRATITUDE INFINITE PUBLIC COMPANY LIMITED		
44	GREEN	GREEN RESOURCES PUBLIC COMPANY LIMITED		
45	GSC*	GLOBAL SERVICE CENTER PUBLIC COMPANY LIMITED		
46	GTB	GETABEC PUBLIC COMPANY LIMITED		
47	HTECH	HALCYON TECHNOLOGY PUBLIC COMPANY LIMITED		
48	HUMAN	HUMANICA PUBLIC COMPANY LIMITED		
49	IHL	INTERHIDES PUBLIC COMPANY LIMITED		
50	INOX	POSCO-THAINOX PUBLIC COMPANY LIMITED		
51	INSET	INFRASET PUBLIC COMPANY LIMITED		
52	IP	INTER PHARMA PUBLIC COMPANY LIMITED		
53	JTS	JASMINE TELECOM SYSTEMS PUBLIC COMPANY LIMITED		
54	JUBILE	JUBILEE ENTERPRISE PUBLIC COMPANY LIMITED		
55	KASET	THAI HA PUBLIC COMPANY LIMITED		
56	KCM	K.C. METALSHEET PUBLIC COMPANY LIMITED		
57	KKC	KULTHORN KIRBY PUBLIC COMPANY LIMITED		
58	KUMWEL	KUMWELL CORPORATION PUBLIC COMPANY LIMITED		
59	KUN	VILLA KUNALAI PUBLIC COMPANY LIMITED		
60	KWG	KING WAI GROUP (THAILAND) PUBLIC COMPANY LIMITED		
61	KYE	KANG YONG ELECTRIC PUBLIC COMPANY LIMITED		
62	LEE	LEE FEED MILL PUBLIC COMPANY LIMITED		
63	MATCH	MATCHING MAXIMIZE SOLUTION PUBLIC COMPANY LIMITED		
64	MATI	MATICHON PUBLIC COMPANY LIMITED		
65	M-CHAI	MAHACHAI HOSPITAL PUBLIC COMPANY LIMITED		
66	MCS	M.C.S.STEEL PUBLIC COMPANY LIMITED		
67	MDX	M.D.X. PUBLIC COMPANY LIMITED		
68	MJD	MAJOR DEVELOPMENT PUBLIC COMPANY LIMITED		
69	MM	MUDMAN PUBLIC COMPANY LIMITED		
70	MORE	MORE RETURN PUBLIC COMPANY LIMITED		
71	NC	NEWCITY (BANGKOK) PUBLIC COMPANY LIMITED		
72	NDR	N.D. RUBBER PUBLIC COMPANY LIMITED		
73	NER	NORTH EAST RUBBER PUBLIC COMPANY LIMITED		
74	NFC	NFC PUBLIC COMPANY LIMITED		
75	NNCL	NAVANAKORN PUBLIC COMPANY LIMITED		
76	NPK	NEW PLUS KNITTING PUBLIC COMPANY LIMITED		
77	NUSA	NUSASIRI PUBLIC COMPANY LIMITED		
78	OCEAN	OCEAN COMMERCE PUBLIC COMPANY LIMITED		
79	PAF	PAN ASIA FOOTWEAR PUBLIC COMPANY LIMITED		
80	PF	PROPERTY PERFECT PUBLIC COMPANY LIMITED		
81	PK	PATKOL PUBLIC COMPANY LIMITED		
82	PLE	POWER LINE ENGINEERING PUBLIC COMPANY LIMITED		
83	PMTA	PM THORESEN ASIA HOLDINGS PUBLIC COMPANY LIMITED		



No.	Symbol	Listed Companies	
84	POST	BANGKOK POST PUBLIC COMPANY LIMITED	
85	PPM	PORN PROM METAL PUBLIC COMPANY LIMITED	
86	PRAKIT	PRAKIT HOLDINGS PUBLIC COMPANY LIMITED	
87	PRECHA	PREECHA GROUP PUBLIC COMPANY LIMITED	
88	PRIME	PRIME ROAD POWER PUBLIC COMPANY LIMITED	
89	PROUD	PROUD REAL ESTATE PUBLIC COMPANY LIMITED	
90	PTL	POLYPLEX (THAILAND) PUBLIC COMPANY LIMITED	
91	RBF	R&B FOOD SUPPLY PUBLIC COMPANY LIMITED	
92	RCI	THE ROYAL CERAMIC INDUSTRY PUBLIC COMPANY LIMITED	
93	RJH	RAJTHANEE HOSPITAL PUBLIC COMPANY LIMITED	
94	ROJNA	ROJANA INDUSTRIAL PARK PUBLIC COMPANY LIMITED	
95	RP	RAJA FERRY PORT PUBLIC COMPANY LIMITED	
96	RPH	RATCHAPHRUEK HOSPITAL PUBLIC COMPANY LIMITED	
97	RSP	RICH SPORT PUBLIC COMPANY LIMITED	
98	SF	SIAM FUTURE DEVELOPMENT PUBLIC COMPANY LIMITED	
99	SFLEX	STARFLEX PUBLIC COMPANY LIMITED	
100	SGP	SIAMGAS AND PETROCHEMICALS PUBLIC COMPANY LIMITED	
101	SISB	SISB PUBLIC COMPANY LIMITED	
102	SKN	S.KIJCHAI ENTERPRISE PUBLIC COMPANY LIMITED	
103	SLP	SALEE PRINTING PUBLIC COMPANY LIMITED	
104	SMART	SMART CONCRETE PUBLIC COMPANY LIMITED	
105	SOLAR	SOLARTRON PUBLIC COMPANY LIMITED	
106	SPG	THE SIAM PAN GROUP PUBLIC COMPANY LIMITED	
107	SQ	SAHAKOL EQUIPMENT PUBLIC COMPANY LIMITED	
108	SSP	SERMSANG POWER CORPORATION PUBLIC COMPANY LIMITED	
109	STARK	STARK CORPORATION PUBLIC COMPANY LIMITED	
110	STC	STC CONCRETE PRODUCT PUBLIC COMPANY LIMITED	
111	SUPER	SUPER ENERGY CORPORATION PUBLIC COMPANY LIMITED	
112	SVOA	SVOA PUBLIC COMPANY LIMITED	
113	TC	TROPICAL CANNING (THAILAND) PUBLIC COMPANY LIMITED	
114	TCCC	THAI CENTRAL CHEMICAL PUBLIC COMPANY LIMITED	
115	THMUI	THAI MUI CORPORATION PUBLIC COMPANY LIMITED	
116	TIW	THAILAND IRON WORKS PUBLIC COMPANY LIMITED	
117	TNH	THAI NAKARIN HOSPITAL PUBLIC COMPANY LIMITED	
118	TOPP	THAI O.P.P. PUBLIC COMPANY LIMITED	
119	TPCH	TPC POWER HOLDING PUBLIC COMPANY LIMITED	
120	TPIPP	TPI POLENE POWER PUBLIC COMPANY LIMITED	
121	TPLAS	THAI PLASTIC INDUSTRIAL (1994) PUBLIC COMPANY LIMITED	
122	TTI	THAI TEXTILE INDUSTRY PUBLIC COMPANY LIMITED	
123	TYCN	TYCOONS WORLDWIDE GROUP (THAILAND) PUBLIC CO.,LTD.	
124	UKEM	UNION PETROCHEMICAL PUBLIC COMPANY LIMITED	
125	UMS	UNIQUE MINING SERVICES PUBLIC COMPANY LIMITED	
126	VCOM	VINTCOM TECHNOLOGY PUBLIC COMPANY LIMITED	
127	VRANDA	VERANDA RESORT PUBLIC COMPANY LIMITED	



No.	Symbol	Listed Companies	
128	WIN	WYNCOAST INDUSTRIAL PARK PUBLIC COMPANY LIMITED	
129	WORK	WORKPOINT ENTERTAINMENT PUBLIC COMPANY LIMITED	
130	WPH	WATTANAPAT HOSPITAL TRANG PUBLIC COMPANY LIMITED	



CGR Levels of Recognition

Score Range	Number of Logo	Description
Less than 50	No logo given	-
50 - 59	CTILL THE SECTION	Pass
60 - 69	entitiente statutes	Satisfactory
70 – 79	main to transmit	Good
80 - 89		Very Good
90 - 100	und international und internat	Excellent

Source: http://www.thai-iod.com/th/projects-2.asp

IOD (IOD Disclaimer)

ผลสำรวจการกำกับดูแลกิจการบริษัทจดทะเบียนที่แสดงไว้นี้ เป็นผลที่ได้จากการสำรวจและประเมินข้อมูลที่บริษัทจดทะเบียนใน ตลาดหลักทรัพย์แห่งประเทศไทย และตลาดหลักทรัพย์ เอ็ม เอ ไอ ("บริษัทจดทะเบียน") เปิดเผยต่อสาธารณะและเป็นข้อมูลที่ผู้ลงทุน ทั่วไปสามารถเข้าถึงได้ ผลสำรวจดังกล่าวจึงเป็นการนำเสอนข้อมูลในมุมมองของบุคคลภายนอกต่อมาตรฐานการกำกับดูแลกิจการ ของบริษัทจดทะเบียน โดยไม่ได้เป็นการประเมินผลการปฏิบัติงานหรือการดำเนินกิจการของบริษัทจดทะเบียนอีกทั้งมิได้ใช้ข้อมูล ภายในของบริษัทจดทะเบียนในการประเมิน ดังนั้นผลสำรวจที่แสดงนี้จึงไม่ได้เป็นการรับรองถึงผลการปฏิบัติงานหรือการดำเนินการ ของบริษัทจดทะเบียนและไม่ถือเป็นการให้คำแนะนำในการลงทุนในหลักทรัพย์ของบริษัทจดทะเบียนหรือคำแนะนำใดๆ ผู้ใช้ข้อมูลจึง ควรใช้วิจารณญาณของตนเองในการวิเคราะห์และตัดสินใจในการใช้ข้อมูลใดๆที่เกี่ยวกับบริษัทจดทะเบียนที่แสดงในผลสำรวจนี้

ทั้งนี้บริษัทหลักทรัพย์ อาร์เอชบี (ประเทศไทย) จำกัด (มหาชน) มิได้ยืนยันหรือรับรองถึงความครบถ้วนและถูกต้องของผล สำรวจดังกล่าวแต่อย่างใด