

# Thailand Sector News Flash

13 November 2020

# **Banks**

# Nod For Dividend Payouts In FY20

- Maintain NEUTRAL with TISCO Financial Group as our Top Pick. Having reviewed banks' stress test results and capital management plans, the Bank of Thailand (BOT) has given the nod for banking institutions to pay dividend for 2020, subject to some conditions. Except for TISCO, we make no changes to our dividend forecasts given that our assumptions are within BOT's guidelines. For TISCO, we trim our DPS based on a lower payout of 50%. Still, dividend yield of c.5% remains the best among peers.
- Nod for dividend payouts, with conditions. In a statement released late Thursday afternoon, BOT announced that financial institutions are allowed to pay dividend for FY20. As the outlook remains highly uncertain, BOT stipulated that the payout ratio must not exceed FY19's and 50% of FY20's net profit. Recall that in late Jun 2020, BOT requested that banks freeze payment of interim dividends and stop any share buyback programme. This was due to concerns that banks' asset quality may be adversely impacted by the COVID-19 pandemic.
- Stress tests and capital management plans done. The approval to pay dividend follows BOT's review of banks' stress test results and their capital management plans for 2020-2022. The central bank is satisfied that financial institutions have adequate levels of capital and loan loss provisions to withstand the impact of COVID-19. As at end-Sep 2020, the Thai banking system's LLR was a comfortable 150% while capital was robust at 19.8%.
- Dividend forecasts lowered for TISCO. For banks under our coverage (Figure 1), our dividend forecasts are in line with BOT's guidelines except for TISCO. We had earlier projected its dividend payout ratio at 60% for FY20F and 65% for FY21F. Applying a lower payout ratio of 50%, we revise its DPS to THB3.83 (from THB4.60) for FY20F and THB4.15 (from THB5.39) for FY21F. The resulting increase in retained earnings leads to an upward revision in our TP to THB84.80 (from THB81.70). Dividend yield remains attractive at c.5%.
- Dividend payouts of 24-34% for others. The only other bank that had above 50% dividend payout in FY19 was Kiatnakin Phatra Bank (KKP TB, NEUTRAL, TP: THB38.00) at 60%. Taking into account our forecasts of sharply lower earnings in FY20 and uncertainty on economic recovery, we have factored in assumptions of lower dividend payouts for all banks (Figure 1). Except for TISCO, dividend payout is projected to range between 24-34% for the other banks.

# Financial Services | Banks

# Neutral (Maintained)

Stocks Covered	6
Rating (Buy/Neutral/Sell):	3/3/0
Last 12m Earnings Revision Trend:	Negative
Top Pick	Target Price
TISCO Financial Group (TISCO TB) - BUY	THB84.80

TISCO Financial Group (TISCO TB) - BUY

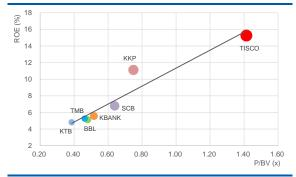
## Analysts

Kasamapon Hamnilrat +66 2088 9739 kasampon.ha@rhbgroup.com

Wetid Tangjindakun +662 088 9745 wetid.ta@rhbgroup.com



### Thai banks' P/BV vs ROE



Source: Company data, RHB

Company Name	Rating	Target Price(THB)	% Upside (Downside)	P/E (x) Dec-20F	P/B (x) Dec-20F	Yield (%) Dec-20F
Bangkok Bank	BUY	THB119.00	5.3	9.6	0.5	2.7
Siam Commercial Bank	BUY	THB73.00	(8.2)	9.7	0.6	3.1
TISCO Financial	BUY	THB84.80	16.2	9.5	1.4	5.3
Kasikornbank	NEUTRAL	THB82.00	(9.1)	9.4	0.5	2.5
Kiatnakin Bank	NEUTRAL	THB38.00	(8.4)	7.0	0.8	4.8
TMB Bank	NEUTRAL	THB0.87	(10.8)	9.0	0.5	3.6

Source: Company data. RHB



# **Thailand Sector News Flash**

# Financial Services | Banks

# 13 November 2020

# Figure 1: Thai banks' dividend payouts for FY19 vs FY20F-21F

	Dividen	d Payout F	Ratio (%)	D	PS (THB)		Dividend Yield (%)			
	FY19	FY20F	FY21F	FY19	FY20F	FY21F	FY19	FY20F	FY21F	
BBL	37	26	28	7.00	3.00	4.00	6.2	2.7	3.5	
KBANK	31	24	25	5.00	2.25	2.75	5.5	2.5	3.0	
KKP	60	34	40	4.25	2.00	2.50	10.2	4.8	6.0	
SCB	46	30	34	5.50	2.50	3.00	6.9	3.1	3.8	
TISCO	85	50	50	7.75	3.83	4.15	10.6	5.3	5.7	
TMB Bank	45	32	36	0.070	0.035	0.045	7.1	3.6	4.6	

Source: Company data, RHB

# Figure 2: Capital ratios at end-Sep 2020

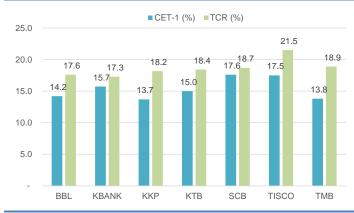
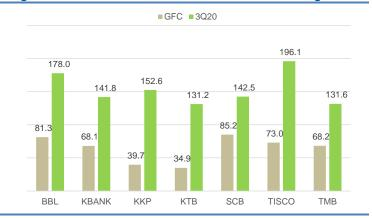


Figure 3: Loan loss reserves ratios – 3Q20 vs GFC high



Source: Company data, RHB

Source: Company data, RHB



#### **RHB Guide to Investment Ratings**

Buy:	Share price may exceed 10% over the next 12 months
Trading Buy:	Share price may exceed 15% over the next 3 months, however
	longer-term outlook remains uncertain
Neutral:	Share price may fall within the range of +/- 10% over the next
	12 months
Take Profit:	Target price has been attained. Look to accumulate at lower levels
Sell:	Share price may fall by more than 10% over the next 12 months
Not Rated:	Stock is not within regular research coverage

#### **Investment Research Disclaimers**

RHB has issued this report for information purposes only. This report is intended for circulation amongst RHB and its affiliates' clients generally or such persons as may be deemed eligible by RHB to receive this report and does not have regard to the specific investment objectives, financial situation and the particular needs of any specific person who may receive this report. This report is not intended, and should not under any circumstances be construed as, an offer or a solicitation of an offer to buy or sell the securities referred to herein or any related financial instruments.

This report may further consist of, whether in whole or in part, summaries, research, compilations, extracts or analysis that has been prepared by RHB's strategic, joint venture and/or business partners. No representation or warranty (express or implied) is given as to the accuracy or completeness of such information and accordingly investors should make their own informed decisions before relying on the same.

This report is not directed to, or intended for distribution to or use by, any person or entity who is a citizen or resident of or located in any locality, state, country or other jurisdiction where such distribution, publication, availability or use would be contrary to the applicable laws or regulations. By accepting this report, the recipient hereof (i) represents and warrants that it is lawfully able to receive this document under the laws and regulations of the jurisdiction in which it is located or other applicable laws and (ii) acknowledges and agrees to be bound by the limitations contained herein. Any failure to comply with these limitations may constitute a violation of applicable laws.

All the information contained herein is based upon publicly available information and has been obtained from sources that RHB believes to be reliable and correct at the time of issue of this report. However, such sources have not been independently verified by RHB and/or its affiliates and this report does not purport to contain all information that a prospective investor may require. The opinions expressed herein are RHB's present opinions only and are subject to change without prior notice. RHB is not under any obligation to update or keep current the information and opinions expressed herein or to provide the recipient with access to any additional information. Consequently, RHB does not guarantee, represent or warrant, expressly or impliedly, as to the adequacy, accuracy, reliability, fairness or completeness of the information and opinion contained in this report. Neither RHB (including its officers, directors, associates, connected parties, and/or employees) nor does any of its agents accept any liability for any direct, indirect or consequential losses, loss of profits and/or damages that may arise from the use or reliance of this research report and/or further communications given in relation to this report. Any such responsibility or liability is hereby expressly disclaimed.

Whilst every effort is made to ensure that statement of facts made in this report are accurate, all estimates, projections, forecasts, expressions of opinion and other subjective judgments contained in this report are based on assumptions considered to be reasonable and must not be construed as a representation that the matters referred to therein will occur. Different assumptions by RHB or any other source may yield substantially different results and recommendations contained on one type of research. The performance of currencies may affect the value of, or income from, the securities or any other financial instruments referenced in this report. Holders of depositary receipts backed by the securities discussed in this report assume currency risk. Past performance is not a guide to future performance. Income from investments may fluctuate. The price or value of the investments to which this report.

This report does not purport to be comprehensive or to contain all the information that a prospective investor may need in order to make an investment decision. The recipient of this report is making its own independent assessment and decisions regarding any securities or financial instruments referenced herein. Any investment discussed or recommended in this report may be unsuitable for an investor depending on the investor's specific investment objectives and financial position. The material in this report is general information intended for recipients who understand the risks of investing in financial instruments. This report does not take into account whether an investment or course of action and any associated risks are suitable for the recipient. Any recommendations contained in this report must therefore not be relied upon as investment advice based on the recipient's personal circumstances. Investors should make their own independent evaluation of the information contained herein, consider their own investment objective, financial situation and particular needs and seek their own financial, business, legal, tax and other advice regarding the appropriateness of investing in any securities or the investment strategies discussed or recommended in this report.

This report may contain forward-looking statements which are often but not always identified by the use of words such as "believe", "estimate", "intend" and "expect" and statements that an event or result "may", "will" or "might" occur or be achieved and

other similar expressions. Such forward-looking statements are based on assumptions made and information currently available to RHB and are subject to known and unknown risks, uncertainties and other factors which may cause the actual results, performance or achievement to be materially different from any future results, performance or achievement, expressed or implied by such forward-looking statements. Caution should be taken with respect to such statements and recipients of this report should not place undue reliance on any such forward-looking statements. RHB expressly disclaims any obligation to update or revise any forward-looking statements, whether as a result of new information, future events or circumstances after the date of this publication or to reflect the occurrence of unanticipated events.

The use of any website to access this report electronically is done at the recipient's own risk, and it is the recipient's sole responsibility to take precautions to ensure that it is free from viruses or other items of a destructive nature. This report may also provide the addresses of, or contain hyperlinks to, websites. RHB takes no responsibility for the content contained therein. Such addresses or hyperlinks (including addresses or hyperlinks to RHB own website material) are provided solely for the recipient's convenience. The information and the content of the linked site do not in any way form part of this report. Accessing such website or following such link through the report or RHB mebsite shall be at the recipient's own risk.

This report may contain information obtained from third parties. Third party content providers do not guarantee the accuracy, completeness, timeliness or availability of any information and are not responsible for any errors or omissions (negligent or otherwise), regardless of the cause, or for the results obtained from the use of such content. Third party content providers give no express or implied warranties, including, but not limited to, any warranties of merchantability or fitness for a particular purpose or use. Third party content providers shall not be liable for any direct, incidental, exemplary, compensatory, punitive, special or consequential damages, costs, expenses, legal fees, or losses (including lost income or profits and opportunity costs) in connection with any use of their content.

The research analysts responsible for the production of this report hereby certifies that the views expressed herein accurately and exclusively reflect his or her personal views and opinions about any and all of the issuers or securities analysed in this report and were prepared independently and autonomously. The research analysts that authored this report are precluded by RHB in all circumstances from trading in the securities or other financial instruments referenced in the report, or from having an interest in the company(ies) that they cover.

The contents of this report is strictly confidential and may not be copied, reproduced, published, distributed, transmitted or passed, in whole or in part, to any other person without the prior express written consent of RHB and/or its affiliates. This report has been delivered to RHB and its affiliates' clients for information purposes only and upon the express understanding that such parties will use it only for the purposes set forth above. By electing to view or accepting a copy of this report, the recipients have agreed that they will not print, copy, videotape, record, hyperlink, download, or otherwise attempt to reproduce or re-transmit (in any form including hard copy or electronic distribution format) the contents of this report. RHB and/or its affiliates accepts no liability whatsoever for the actions of third parties in this respect.

The contents of this report are subject to copyright. Please refer to Restrictions on Distribution below for information regarding the distributors of this report. Recipients must not reproduce or disseminate any content or findings of this report without the express permission of RHB and the distributors.

The securities mentioned in this publication may not be eligible for sale in some states or countries or certain categories of investors. The recipient of this report should have regard to the laws of the recipient's place of domicile when contemplating transactions in the securities or other financial instruments referred to herein. The securities discussed in this report may not have been registered in such jurisdiction. Without prejudice to the foregoing, the recipient is to note that additional disclaimers, warnings or qualifications may apply based on geographical location of the person or entity receiving this report.

The term "RHB" shall denote, where appropriate, the relevant entity distributing or disseminating the report in the particular jurisdiction referenced below, or, in every other case, RHB Investment Bank Berhad and its affiliates, subsidiaries and related companies.

#### **RESTRICTIONS ON DISTRIBUTION**

#### Malaysia

This report is issued and distributed in Malaysia by RHB Investment Bank Berhad ("RHBIB"). The views and opinions in this report are our own as of the date hereof and is subject to change. If the Financial Services and Markets Act of the United Kingdom or the rules of the Financial Conduct Authority apply to a recipient, our obligations owed to such recipient therein are unaffected. RHBIB has no obligation to update its opinion or the information in this report.

#### Thailand

This report is issued and distributed in the Kingdom of Thailand by RHB Securities (Thailand) PCL, a licensed securities company that is authorised by the Ministry of Finance, regulated by the Securities and Exchange Commission of Thailand and is a member of the Stock Exchange of Thailand. The Thai Institute of Directors Association has disclosed the Corporate Governance Report of Thai Listed Companies made pursuant to the policy of the Securities and Exchange Commission of Thailand. RHB



Securities (Thailand) PCL does not endorse, confirm nor certify the result of the Corporate Governance Report of Thai Listed Companies.

#### Indonesia

This report is issued and distributed in Indonesia by PT RHB Sekuritas Indonesia This research does not constitute an offering document and it should not be construed as an offer of securities in Indonesia. Any securities offered or sold, directly or indirectly, in Indonesia or to any Indonesia citizen or corporation (wherever located) or to any Indonesian resident in a manner which constitutes a public offering under Indonesian laws and regulations must comply with the prevailing Indonesian laws and regulations.

#### Singapore

This report is issued and distributed in Singapore by RHB Bank Berhad (Singapore branch) which is a holder of a full bank licence and an exempt capital markets services licence and financial adviser regulated by the Monetary Authority of Singapore. RHB Bank Berhad (Singapore branch) may distribute reports produced by its respective foreign entities, affiliates or other foreign research houses pursuant to an arrangement under Regulation 32C of the Financial Advisers Regulations. Where the report is distributed in Singapore to a person who is not an Accredited Investor, Expert Investor or an Institutional Investor, RHB Bank Berhad (Singapore branch) accepts legal responsibility for the contents of the report to such persons only to the extent required by law. Singapore recipients should contact RHB Bank Berhad (Singapore branch) in respect of any matter arising from or in connection with the report.

#### United States

This report was prepared by RHB is meant for distribution solely and directly to "major" U.S. institutional investors as defined under, and pursuant to, the requirements of Rule 15a-6 under the U.S. Securities and Exchange Act of 1934, as amended (the "Exchange Act") via a registered U.S. broker-dealer as appointed by RHB from time to time. Accordingly, any access to this report via Bursa Marketplace or any other Electronic Services Provider is not intended for any party other than "major" US institutional investors (via a registered U.S broker-dealer), nor shall be deemed as solicitation by RHB in any manner. RHB is not registered as a brokerdealer in the United States and currently has not appointed a U.S. broker-dealer. Additionally, RHB does not offer brokerage services to U.S. persons. Any order for the purchase or sale of all securities discussed herein must be placed with and through a registered U.S. broker-dealer as appointed by RHB from time to time as required by the Exchange Act Rule 15a-6. For avoidance of doubt, RHB reiterates that it has not appointed any U.S. broker-dealer during the issuance of this report. This report is confidential and not intended for distribution to, or use by, persons other than the recipient and its employees, agents and advisors, as applicable. Additionally, where research is distributed via Electronic Service Provider, the analysts whose names appear in this report are not registered or qualified as research analysts in the United States and are not associated persons of any registered U.S. broker-dealer as appointed by RHB from time to time and therefore may not be subject to any applicable restrictions under Financial Industry Regulatory Authority ("FINRA") rules on communications with a subject company, public appearances and personal trading. Investing in any non-U.S. securities or related financial instruments discussed in this research report may present certain risks. The securities of non-U.S. issuers may not be registered with, or be subject to the regulations of, the U.S. Securities and Exchange Commission. Information on non-U.S. securities or related financial instruments may be limited. Foreign companies may not be subject to audit and reporting standards and regulatory requirements comparable to those in the United States. The financial instruments discussed in this report may not be suitable for all investors. Transactions in foreign markets may be subject to regulations that differ from or offer less protection than those in the United States.

#### **DISCLOSURE OF CONFLICTS OF INTEREST**

RHB Investment Bank Berhad, its subsidiaries (including its regional offices) and associated companies, ("RHBIB Group") form a diversified financial group, undertaking various investment banking activities which include, amongst others, underwriting, securities trading, market making and corporate finance advisory.

As a result of the same, in the ordinary course of its business, any member of the RHBIB Group, may, from time to time, have business relationships with, hold any positions in the securities and/or capital market products (including but not limited to shares, warrants, and/or derivatives), trade or otherwise effect transactions for its own account or the account of its customers or perform and/or solicit investment, advisory or other services from any of the subject company(ies) covered in this research report.

While the RHBIB Group will ensure that there are sufficient information barriers and internal controls in place where necessary, to prevent/manage any conflicts of interest to ensure the independence of this report, investors should also be aware that such conflict of interest may exist in view of the investment banking activities undertaken by the RHBIB Group as mentioned above and should exercise their own judgement before making any investment decisions.

In Singapore, investment research activities are conducted under RHB Bank Berhad (Singapore branch), and the disclaimers above similarly apply.

#### Malaysia

Save as disclosed in the following link RHB Research conflict disclosures November 2020 and to the best of our knowledge, RHBIB hereby declares that:

- RHBIB does not have a financial interest in the securities or other capital market 1. products of the subject company(ies) covered in this report.
- 2 RHBIB is not a market maker in the securities or capital market products of the subject company(ies) covered in this report.
- None of RHBIB's staff or associated person serve as a director or board З. member\* of the subject company(ies) covered in this report \*For the avoidance of doubt, the confirmation is only limited to the staff of research department
- 4. RHBIB did not receive compensation for investment banking or corporate finance services from the subject company in the past 12 months. RHBIB did not receive compensation or benefit (including gift and special cost
- 5. arrangement e.g. company/issuer-sponsored and paid trip) in relation to the production of this report.

#### Thailand

Save as disclosed in the following link RHB Research conflict disclosures November 2020 and to the best of our knowledge, RHB Securities (Thailand) PCL hereby declares that:

- RHB Securities (Thailand) PCL does not have a financial interest in the 1. securities or other capital market products of the subject company(ies) covered in this report.
- 2 RHB Securities (Thailand) PCL is not a market maker in the securities or capital market products of the subject company(ies) covered in this report.
- None of RHB Securities (Thailand) PCL's staff or associated person serve as a director or board member\* of the subject company(ies) covered in this report 3
- 1. \*For the avoidance of doubt, the confirmation is only limited to the staff of research department
- 4. RHB Securities (Thailand) PCL did not receive compensation for investment banking or corporate finance services from the subject company in the past 12 months.
- 5. RHB Securities (Thailand) PCL did not receive compensation or benefit (including gift and special cost arrangement e.g. company/issuer-sponsored and paid trip) in relation to the production of this report.

#### Indonesia

Save as disclosed in the following link RHB Research conflict disclosures November 2020 and to the best of our knowledge, PT RHB Sekuritas Indonesia hereby declares that:

- PT RHB Sekuritas Indonesia and its investment analysts, does not have any interest in the securities of the subject company(ies) covered in this report. For the avoidance of doubt, interest in securities include the following:

  - Holding directly or indirectly, individually or jointly own/hold securities or entitled for dividends, interest or proceeds from the sale or exercise of the a) subject company's securities covered in this report\*;
  - Being bound by an agreement to purchase securities or has the right to b) transfer the securities or has the right to pre subscribe the securities\*
  - Being bound or required to buy the remaining securities that are not subscribed/placed out pursuant to an Initial Public Offering\*. c)
  - Managing or jointly with other parties managing such parties as referred to d) in (a), (b) or (c) above.
- 2. PT RHB Sekuritas Indonesia is not a market maker in the securities or capital market products of the subject company(ies) covered in this report.
- 3. None of PT RHB Sekuritas Indonesia's staff\*\* or associated person serve as a director or board member\* of the subject company(ies) covered in this report.
- PT RHB Sekuritas Indonesia did not receive compensation for investment 4 banking or corporate finance services from the subject company in the past 12 months.
- 5. PT RHB Sekuritas Indonesia\*\* did not receive compensation or benefit (including gift and special cost arrangement e.g. company/issuer-sponsored and paid trip) in relation to the production of this report:

Notes:

#### \*The overall disclosure is limited to information pertaining to PT RHB Sekuritas Indonesia only

\*\*The disclosure is limited to Research staff of PT RHB Sekuritas Indonesia only.

#### Singapore

Save as disclosed in the following link RHB Research co November 2020 and to the best of our knowledge, the Singapore Research department of RHB Bank Berhad (Singapore branch) hereby declares that:

- RHB Bank Berhad, its subsidiaries and/or associated companies do not make a market in any issuer covered by the Singapore research analysts in this 1. report.
- 2. RHB Bank Berhad, its subsidiaries and/or its associated companies and its analysts do not have a financial interest (including a shareholding of 1% or more) in the issuer covered by the Singapore research analysts in this report.
- 3. RHB Bank Berhad's Singapore research staff or connected persons do not serve on the board or trustee positions of the issuer covered by the Singapore research analysts in this report.
- RHB Bank Berhad, its subsidiaries and/or its associated companies do not 4. have and have not within the last 12 months had any corporate finance advisory relationship with the issuer covered by the Singapore research analysts in this report or any other relationship that may create a potential conflict of interest.
- RHB Bank Berhad's Singapore research analysts, or person associated or 5. connected to it do not have any interest in the acquisition or disposal of, the securities, specified securities based derivatives contracts or units in a collective investment scheme covered by the Singapore research analysts in this report.
- RHB Bank Berhad's Singapore research analysts do not receive any 6 compensation or benefit in connection with the production of this research



report or recommendation on the issuer covered by the Singapore research analysts.

## Analyst Certification

ſ

The analyst(s) who prepared this report, and their associates hereby, certify that: (1) they do not have any financial interest in the securities or other capital market products of the subject companies mentioned in this report, except for:

Analyst	Company
-	-

(2) no part of his or her compensation was, is or will be directly or indirectly related to the specific recommendations or views expressed in this report.



### **KUALA LUMPUR**

#### RHB Investment Bank Bhd Level 3A, Tower One, RHB Centre Jalan Tun Razak Kuala Lumpur 50400 Malaysia Tel: +603 9280 8888

Fax : +603 9200 2216

# BANGKOK

RHB Securities (Thailand) PCL 10th Floor, Sathorn Square Office Tower 98, North Sathorn Road, Silom Bangrak, Bangkok 10500 Thailand Tel: +66 2088 9999 Fax :+66 2088 9799

# JAKARTA

## PT RHB Sekuritas Indonesia

Revenue Tower, 11th Floor, District 8 - SCBD Jl. Jendral Sudirman Kav 52-53 Jakarta 12190 Indonesia Tel : +6221 509 39 888 Fax : +6221 509 39 777

# SINGAPORE

# RHB Bank Berhad (Singapore branch)

90 Cecil Street #04-00 RHB Bank Building Singapore 069531



# Thai Institute of Directors Association (IOD) – Corporate Governance Report Rating 2019

# Companies with Excellent CG Scoring by alphabetical order



AAV	ADVANC	AIRA	AKP	AKR	AMA	ΑΜΑΤΑ	ΑΜΑΤΑΥ	ANAN	ΑΟΤ	AP	ARROW	BAFS	BANPU	BAY
ВСР	BCPG	BOL	BRR	BTS	BTW	BWG	CFRESH	CHEWA	сно	СК	СКР	СМ	CNT	COL
COMAN	CPALL	CPF	CPI	CPN	CSS	DELTA	DEMCO	DRT	DTAC	DTC	EA	EASTW	ECF	EGCO
GBX	GC	GCAP	GEL	GFPT	GGC	GOLD	GPSC	GRAMMY	GUNKUL	HANA	HARN	HMPRO	ICC	існі
ш	ILINK	INTUCH	IRPC	IVL	JKN	JSP	к	KBANK	KCE	KKP	KSL	КТВ	ктс	KTIS
LH	LHFG	LIT	LPN	MAKRO	MALEE	МВК	MBKET	мс	мсот	MFEC	MINT	MONO	мтс	NCH
NCL	NKI	NSI	NVD	NYT	OISHI	ото	PAP	PCSGH	PDJ	PG	PHOL	PJW	PLANB	PLANET
PORT	PPS	PR9	PREB	PRG	PRM	PSH	PSL	PTG	PTT	PTTEP	PTTGC	PYLON	Q-CON	QH
QTC	RATCH	ROBINS	RS	s	S&J	SABINA	SAMART	SAMTEL	SAT	SC	SCB	SCC	sccc	SCN
SDC	SEAFCO	SEAOIL	SE-ED	SELIC	SENA	SIS	SITHAI	SNC	SORKON	SPALI	SPI	SPRC	SSSC	STA
STEC	SVI	SYNTEC	TASCO	TCAP	THAI	THANA	THANI	тнсом	THIP	THREL	TIP	TISCO	тк	ткт
тмв	TMILL	TNDT	тоа	тор	TRC	TRU	TRUE	TSC	TSR	тѕтн	TTA	TTCL	ттw	τu
TVD	туо	U	UAC	UV	VGI	VIH	WACOAL	WAVE	WHA	WHAUP	WICE	WINNER		

# Companies with Very Good CG Scoring by alphabetical order



25	ABM	ADB	AF	AGE	AH	AHC	AIT	ALLA	ALT	AMANAH	APCO	APCS	AQUA	ARIP
ASAP	ASIAN	ASIMAR	ASK	ASN	ASP	ATP30	AUCT	AYUD	В	BA	BBL	BDMS	BEC	BEM
BFIT	BGC	BGRIM	BIZ	BJC	BJCHI	BLA	BPP	BROOK	CBG	CEN	CENTEL	CGH	CHG	СНОТІ
сноw	CI	СІМВТ	CNS	COLOR	COM7	сотто	CRD	csc	CSP	DCC	DCON	DDD	DOD	EASON
ECL	EE	EPG	ERW	ESTAR	ETE	FLOYD	FN	FNS	FORTH	FPI	FPT	FSMART	FSS	FVC
GENCO	GJS	GL	GLOBAL	GLOW	GULF	HPT	нтс	HYDRO	ICN	IFS	INET	INSURE	IRC	IRPC
п	ITD	ITEL	J	JAS	JCK	ЈСКН	JMART	JMT	JWD	KBS	KCAR	KGI	KIAT	KOOL
KWC	KWM	L&E	LALIN	LANNA	LDC	LHK	LOXLEY	LRH	LST	м	MACO	MAJOR	MBAX	MEGA
METCO	MFC	МК	MODERN	MOONG	MPG	MSC	МТІ	NEP	NETBAY	NEX	NINE	NOBLE	NOK	NTV
NWR	осс	OGC	ORI	OSP	ΡΑΤΟ	PB	PDG	PDI	PL	PLAT	PM	PPP	PRECHA	PRIN
PRINC	PSTC	PT	QLT	RCL	RICHY	RML	RWI	S11	SAAM	SALEE	SAMCO	SANKO	SAPPE	SAWAD
SCG	SCI	SCP	SE	SFP	SIAM	SINGER	SIRI	SKE	SKR	SKY	SMIT	SMK	SMPC	SMT
SNP	SONIC	SPA	SPC	SPCG	SPVI	SR	SRICHA	SSC	SSF	SST	STANLY	STPI	SUC	SUN
SUSCO	SUTHA	SWC	SYMC	SYNEX	т	TACC	TAE	TAKUNI	TBSP	тсс	тсмс	TEAM	TEAMG	TFG
TFMAMA	THG	THRE	TIPCO	TITLE	тім	TKN	ткѕ	тм	тмс	TMD	тмі	тмт	TNITY	TNL
TNP	TNR	TOG	TPA	TPAC	TPBI	TPCORP	TPOLY	TRITN	TRT	TSE	TSTE	TVI	тут	TWP
TWPC	UBIS	UEC	UMI	UOBKH	UP	UPF	UPOIC	UT	UWC	VNT	WIK	хо	YUASA	ZEN
ZMICO														

# Companies with Good CG Scoring by alphabetical order



				******					*		N	ational CG Committee Na	tional CG Committee, Natio	onal CG Committee
Α	ABICO	ACAP	AEC	AEONTS	AJ	ALUCON	AMC	APURE	AS	ASEFA	AU	B52	всн	BEAUTY
BGT	вн	BIG	BLAND	BM	BR	BROCK	BSBM	BSM	BTNC	CCET	ССР	CGD	CHARAN	CHAYO
CITY	CMAN	СМС	СМО	CMR	CPL	СРТ	CSR	стw	сwт	D	DIMET	ЕКН	EMC	EPCO
ESSO	FE	FTE	GIFT	GLAND	GLOCON	GPI	GREEN	GTB	GYT	нітсн	HUMAN	IHL	INGRS	INOX
JTS	JUBILE	KASET	ксм	ккс	KWG	KYE	LEE	LPH	МАТСН	ΜΑΤΙ	M-CHAI	MCS	MDX	META
MGT	MJD	мм	MVP	NC	NDR	NEW	NNCL	NPK	NUSA	OCEAN	PAF	PF	PICO	PIMO
PK	PLE	РМТА	POST	PPM	PROUD	PTL	RCL	RJH	ROJNA	RPC	RPH	SF	SGF	SGP
SKN	SLP	SMART	SOLAR	SPG	SQ	SSP	STI	SUPER	SVOA	тссс	THE	тнми	TIC	TIGER
TNH	TOPP	трсн	TPIPP	TPLAS	TQM	TTI	TYCN	UTP	VCOM	VIBHA	VPO	WIN	WORK	WP
WPH	ZIGA													

ช่วงคะแนน Score	สัญลักษณ์ Rang Number of Logo	ความหมาย	Description
CO - 100		ซีเลิต	Excellent
80 - 80		จึมาก	Very Good
70 - 79		ดี	Good
60 - 60		ลีพอไข้	Satisfactory
50 - 50	<b>A</b>	artia	Pass
ที่ากว่า 50	No logo give	N/A	NIA

Website: www.thai-iod.com

# IOD (IOD Disclaimer)

ผลสำรวจการกำกับดูแลกิจการบริษัทจดทะเบียนที่แสดงไว้นี้ เป็นผลที่ได้จากการสำรวจและประเมินข้อมูลที่บริษัทจดทะเบียนในตลาดหลักทรัพย์แห่งประเทศไทย และ ตลาดหลักทรัพย์ เอ็ม เอ ไอ ("บริษัทจดทะเบียน") เปิดเผยต่อสาธารณะและเป็นข้อมูลที่ผู้ลงทุนทั่วไปสามารถเข้าถึงได้ ผลสำรวจดังกล่าวจึงเป็นการนำเสอนข้อมูลในมุมมอง ของบุคคลภายนอกต่อมาตรฐานการกำกับดูแลกิจการของบริษัทจดทะเบียน โดยไม่ได้เป็นการประเมินผลการปฏิบัติงานหรือการดำเนินกิจการของบริษัทจดทะเบียนอีกทั้งมิได้ ใช้ข้อมูลภายในของบริษัทจดทะเบียนในการประเมิน ดังนั้นผลสำรวจที่แสดงนี้จึงไม่ได้เป็นการรับรองถึงผลการปฏิบัติงานหรือการดำเนินการของบริษัทจดทะเบียนและไม่ถือ เป็นการให้คำแนะนำในการลงทุนในหลักทรัพย์ของบริษัทจดทะเบียนหรือคำแนะนำใดๆ ผู้ใช้ข้อมูลจึงควรใช้วิจารณญาณของตนเองในการวิเคราะห์และตัดสินใจในการใช้ ข้อมูลใดๆที่เกี่ยวกับบริษัทจดทะเบียนที่แสดงในผลสำรวจนี้

ทั้งนี้บริษัทหลักทรัพย์ อาร์เอชบี (ประเทศไทย) จำกัด (มหาชน) มิได้ยืนยันหรือรับรองถึงความครบถ้วนและถูกต้องของผลสำรวจดังกล่าวแต่อย่างใด

# ข้อมูล Anti-Corruption Progress Indicator 2560

### ประกาศเจตนารมณ์ CAC

Α	ASK	CHG	FC	GREEN	JUTHA	MATCH	NINE	PIMO	RWI	SPPT	TEI	ти	VNT
AI	AU	СНОТІ	FER	GSTEL	KASET	MATI	NMG	PK	SANKO	SPRC	THE	TVD	WAVE
AIE	BCH	CHOW	FPI	GUNKUL	KBS	MBAX	NNCL	PL	SAUCE	SR	TICON	TVO	WHA
AIRA	BJC	CIG	FSMART	HARN	KCAR	MC	NTV	PLANB	SC	SRICHA	TIP	T∨T	WICE
AJ	BJCHI	COL	GEL	IFS	KTECH	MFEC	NUSA	POST	SCCC	SST	TKN	TWPC	WIIK
ALUCON	BLAND	COM7	GFPT	ILINK	KWC	MIDA	NWR	PRINC	SCN	STA	TLUXE	U	TRUE
AMATAV	BR	CPALL	GGC	INET	KYE	MILL	OGC	PRO	SEAOIL	SUPER	TMILL	UPA	
AOT	BROCK	CPF	GIFT	IRC	L&E	ML	PACE	PSTC	SE-ED	SUSCO	TMT	UREKA	
APCO	BRR	CPR	GJS	J	LEE	MTLS	PAF	PYLON	SENA	SWC	TNP	UWC	
AQUA	CEN	CSC	GLOBAL	JMART	LIT	NBC	PAP	QTC	SIRI	SYMC	TPA	VGI	
ARROW	CGH	EKH	GOLD	JMT	LVT	NCL	PATO	ROH	SMART	TAKUNI	TSE	VIBHA	
ASIA	CHEWA	EPCO	GPSC	JUBILE	MAKRO	NEP	PCSGH	ROJNA	SPACK	TBSP	тті	VIH	

# ได้รับการรับรอง CAC

ADVANC	BKI	CPN	FE	INTUCH	LANNA	MSC	PLAT	РТТ	SAT	SNP	тсмс	TMD	UOBKH
AKP	BLA	CSL	FNS	IRPC	LHBANK	MTI	PM	PTTEP	SCB	SORKON	TEG	TNITY	WACOAL
AMANAH	BROOK	DCC	FSS	IVL	LHK	NKI	PPP	PTTGC	SCC	SPC	TGCI	TNL	
AP	BTS	DEMCO	GBX	к	LPN	NSI	PPS	Q-CON	SCG	SPI	THANI	TOG	
ASP	BWG	DIMET	GCAP	KBANK	MBK	occ	PRANDA	QH	SGP	SSF	тнсом	TOP	
AYUD	CENTEL	DRT	GLOW	KCE	MBKET	OCEAN	PREB	QLT	SINGER	SSI	THRE	TPCORP	
BAFS	CFRESH	DTAC	HANA	KGI	MCOT	PB	PRG	RATCH	SIS	SSSC	THREL	TRU	
BANPU	CIMBT	DTC	HMPRO	KKP	MFC	PDI	PSH	RML	SITHAI	SVI	TIPCO	TSC	
BAY	СМ	EASTW	нтс	KSL	MINT	PE	PSL	ROBINS	SMIT	SYNTEC	TISCO	TSTH	
BBL	CNS	ECL	ICC	ктв	MONO	PG	PT	S & J	SMPC	TAE	ткт	TTCL	
BCP	CPI	EGCO	IFEC	KTC	MOONG	PHOL	PTG	SABINA	SNC	TCAP	тмв	TVI	
							N/A						
2S	ARIP	BSM	CSS	FMT	INOX	LTX	NPK	RCL	SFP	SUC	TITLE	TSR	VPO
AAV	AS	BTC	CTW	FN	INSURE	м	NPP	RICH	SGF	SUN	TIW	TSTE	VTE
ABICO	ASAP	BTNC	CWT	FOCUS	IRCP	MACO	NVD	RICHY	SHANG	SUTHA	тк	TTA	WG
ACAP	ASEFA	BTW	D	FORTH	IT	MAJOR	NYT	RJH	SIAM	SVH	TKS	TTL	WHAUP
ACC	ASIAN	BUI	DCON	FTE	ITD	MALEE	OHTL	ROCK	SIMAT	SVOA	TM	TTTM	WIN
ADAM	ASIMAR	CBG	DCORP	FVC	ITEL	MANRIN	OISHI	RP	SKE	SYNEX	TMC	TTW	WINNER
ADB	ASN	CCET	DDD	GC	JAS	MAX	ORI	RPC	SKN	т	TMI	TUCC	WORK
AEC	ATP30	CCP	DELTA	GENCO	JCT	M-CHAI	ото	RPH	SKR	TACC	TMW	TWP	WORLD
AEONTS	AUCT	CGD	DIGI	GL	JKN	MCS	PAE	RS	SKY	TAPAC	TNDT	TWZ	WP
AF	BA	CHARAN	DNA	GLAND	JSP	MDX	PDG	RSP	SLP	TASCO	TNH	TYCN	WPH
AFC	BAT-3K	сно	DTCI	GPI	JTS	MEGA	PERM	S	SMK	тс	TNPC	UAC	WR
AGE	BCPG	снио	EA	GRAMMY	JWD	METCO	PF	S11	SMM	тсв	TNR	UBIS	XO
AH	BDMS	CI	EARTH	GRAND	KAMART	MGT	PICO	SAFARI	SMT	тсс	TOA	UEC	YCI
AHC	BEAUTY	CITY	EASON	GTB	KC	MJD	PJW	SALEE	SOLAR	тссс	TOPP	UKEM	YNP
AIT	BEC	СК	ECF	GULF	КСМ	MK	PLANET	SAM	SPA	тсј	TPAC	UMI	YUASA
AJA	BEM	CKP	EE	GYT	KDH	MM	PLE	SAMART	SPALI	TCOAT	TPBI	UMS	ZIGA
AKR	BFIT	CMO	EFORL	HFT	KIAT	MODERN	PMTA	SAMCO	SPCG	TEAM	TPCH	UNIQ	ZMICO
ALLA	BGRIM	CMR	EIC	HOTPOT	KKC	MPG	POLAR	SAMTEL	SPG	TFD	TPIPL	UP	
ALT	BGT	CNT	EMC	HPT	KOOL	MPIC	POMPUI	SAPPE	SPORT	TEMAMA	TPIPP	UPF	
AMA	BH	COLOR	EPG	HTECH	KTIS	NC	PORT	SAWAD	SPVI	TGPRO	TPOLY	UPOIC	
AMARIN	BIG	COMAN	ERW	HUMAN	KWG	NCH	PPM	SAWANG	SQ	тн	TPP	UT	
AMATA	BIZ	CPH	ESSO	HYDRO	LALIN	NDR	PRAKIT	SCI	SSC	THAI	TR	UTP	
AMC	BKD	CPL	ESTAR	ICHI	LDC	NETBAY	PRECHA	SCP	SSP	THANA	TRC	UV	
ANAN	BLISS	CPT	ETE	ICN	LH	NEW	PRIN	SDC	STANLY	THG	TRITN	UVAN	
APCS	BM	CRANE	EVER	IEC	LOXLEY	NEWS	PRM	SE	STAR	THIP	TRT	VARO	
APEX	BOL	CRD	F&D	IHL	LPH	NFC	PTL	SEAFCO	STEC	THL	TRUBB	VCOM	
APURE	BPP	CSP	FANCY		LRH	NOBLE	RAM	SELIC	STHAI	THMUI	TSF	VI	
AQ	BSBM	CSR	FLOYD	INGRS	LST	NOK	RCI	SF	STPI	пс	TSI	VNG	
								2.	2				

Source: Thai Institute of Directors

ข้อมูลบริษัทที่เข้าร่วมโครงการแนวร่วมปฏิบัติของภาคเอกชนไทยในการต่อต้านทุจริต (Thai CAC) ของสมาคมส่งเสริมสถาบันกรรมการบริษัทไทย (ข้อมูล ณ วันที่ 17 ต.ค.)

• ได้ประกาศเจตนารมณ์เข้าร่วม CAC

ได้รับการรับรอง CAC

การเปิดเผยการประเมินดัชนีชี้วัดความคืบหน้าการป้องกันการมีส่วนเกี่ยวข้องกับการทุจริตคอร์รัปชัน (Anti-Corruption Progress Indicators) ของบริษัทจดทะเบียนในตลาดหลักทรัพย์แห่งประเทศไทยที่ จัดทำโดยสถาบันที่เกี่ยวข้องซึ่งมีการเปิดเผยโดยสำนักงานคณะกรรมการกำกับหลักทรัพย์และตลาดหลักทรัพย์นี้เป็นการดำเนินการตามนโยบายและตามแผนพัฒนาความยั่งยืนสำหรับบริษัทจดทะเบียนโดย ผลการประเมินดังกล่าว สถาบันที่เกี่ยวข้องอาศัยข้อมูลที่ได้รับจากบริษัทจดทะเบียนตามที่บริษัทจดทะเบียนได้ระบุในแบบแสดงข้อมูลเพื่อการประเมิน Anti-Corruption ซึ่งอ้างอิงข้อมูลมาจากแบบแสดง รายงานข้อมูลประจำปี แบบ (56-1) รายงานประจำปีแบบ (56-2) หรือในเอกสารหรือรายงานอื่นที่เกี่ยวข้องซึ่งเป็นบุคคลภายนอก โดยมิได้เป็นการประเมินการปฏิบัติของบริษัทจดทะเบียนในตลาดหลักทรัพย์ แห่งประเทศไทยและมิได้ใช้ข้อมูลภายในเพื่อการประเมิน เนื่องจากผลการประเมินดังกล่าวเป็นเพียงผลการประเมิน ณ วันที่ ปรากฏในผลการประเมินเท่านั้น ดังนั้นผลการประเมินจึงอาจเปลี่ยนแปลงได้ ภายหลังวันดังกล่าว หรือรับรองความถูกต้องครบถ้วนของผลประเมินดังกล่าวแต่อย่างใด